June 2025

Strategy details

1 March 2016
£20,000
£1,000
Quarterly
£ GBP
2.84%

Charges

Annual management charge (direct)0.75%Annual management charge (platform)*0.30%Ongoing charges figure0.38%

*Not including platform fees.

Investment objective

To assist investors looking to preserve their capital in real (inflation-adjusted) terms over the medium to longer term but who feel comfortable with some moderate fluctuation in values.

Risk profile

The strategy is managed in accordance with Dynamic Planner risk profile 4, with the strategy's expected volatility targeted to stay within the assigned Dynamic Planner risk profile's boundaries.



About the Hybrid Passive Risk Targeted Managed Service

Our Hybrid Passive Risk Targeted ('RT') Managed Service consists of five actively managed investment strategies (Hybrid Passive RT 3-7) that provide lower cost access to our discretionary fund management capabilities through the combination of active and passive collective investments. Each strategy has a different level of risk and expected return, and are rigorously mapped within the volatility boundaries assigned to specific Dynamic Planner risk profiles (RTM 3-7). The service provides a solution that, when cost considerations are paramount, does not compromise on quality.

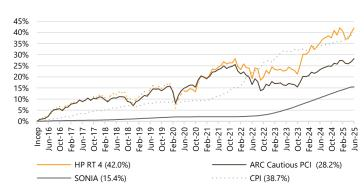
bordier | ¹⁸⁴⁴

Investment update

June was another positive month for global equity indices, albeit there were unusually divergent returns across individual markets and regions. The US equity market continued its sharp recovery from the tariff announcement-led falls in Q1, as easing concerns over trade policy and the economy continued to improve sentiment. The weaker dollar is providing a boost for Asian markets, which provided the strongest returns over the month in both local currency and sterling terms. News of a trade 'understanding' between China and the US was also well received. Having performed strongly so far this year, eurozone markets were flat over the month. The latest composite Purchasing Managers' Index ('PMI') for the region came in unchanged, suggesting that the region's economy remains stagnant. The FTSE 100 Index was also flat over the month, weighed down by weakness in the energy and healthcare sectors. Within fixed income markets, UK and US government bond yields fell slightly as sentiment became slightly more dovish. Our base case view is that the White House will manage to keep tariffs in place, despite the legal challenge, and that the universal tariff level settles slightly above the 10% level. The one key exception could be China, where the level could be significantly higher due to geopolitical rivalry. Assuming this base case is correct, the overall impact on global growth and inflation could be relatively modest, and not enough to derail the global economy or unduly disrupt the expected path of interest rates across key markets. We are therefore retaining our positive view on equities as we believe the economic backdrop remains favourable and the outlook for corporate earnings remains positive. As such, no changes have been made over the month, and the strategy remains at the upper end of its corresponding Dynamic Planner risk profile. Sovereign bonds offer relatively attractive yields, and important diversification benefits in portfolios, while default rates across corporate debt markets remain low. Our alternatives funds continue to perform well, and we are preparing to add a new fund into this area of portfolios with a proven track record of producing strong risk-adjusted returns.

Performance

Inception performance



Cumulative performance

	1yr	3yr	5yr [*]	10yr [*]
HP RT 4	5.0%	19.0%	24.9%	-
ARC Cautious PCI (10-50% eq.)	4.0%	10.0%	11.6%	-
SONIA	4.4%	12.8%	13.2%	-
CPI	3.2%	13.6%	27.4%	-

Annualised performance

	1yr	3yr	5yr [*]	10yr [*]
HP RT 4	5.0%	6.0%	4.6%	-
ARC Cautious PCI (10-50% eq.)	4.0%	3.2%	2.2%	-
SONIA	4.4%	4.1%	2.5%	-
СРІ	3.2%	4.4%	5.0%	-

Discrete performance

	YTD	2024	2023	2022	2021	2020*
HP RT 4	2.3%	6.5%	7.2%	-5.3%	6.5%	3.1%
ARC Cautious PCI (10-50% eq.)	1.9%	4.6%	3.7%	-7.6%	4.2%	4.2%
SONIA	1.9%	5.1%	4.4%	1.1%	0.1%	0.2%
СРІ	2.1%	2.6%	3.9%	10.5%	5.4%	0.7%

*Performance from inception (01.03.16) to 30.06.20 is simulated past performance based on back-tested data (represented by the orange dashed line).

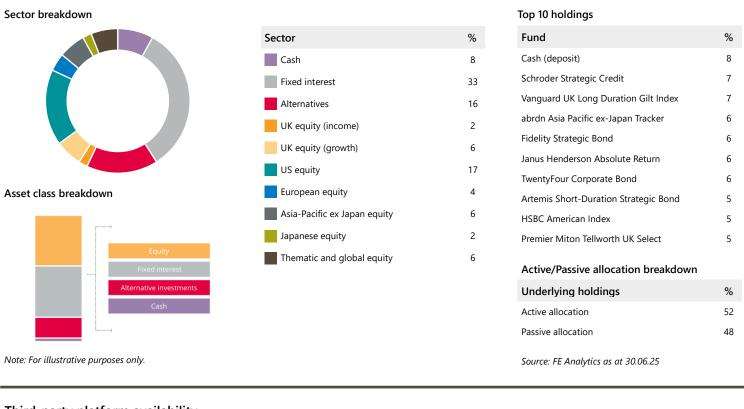
Source: Bordier UK & FE Analytics as at 30.06.25.

Bordier UK returns net of 0.30% AMC. VAT applied to AMC from inception until 31.08.21. Latest ARC PCI data is provisional. Past performance is not a guide to future results. See full risk warning overleaf.

Hybrid Passive Risk Targeted Managed Service Hybrid Passive Risk Targeted 4 (HP RT 4)


bordier | ¹⁸⁴⁴

Asset allocation



Third-party platform availability

We work with the following platforms:



23 King Street | St James's | London SW1Y 6QY

Corporate winner or shortlisted for over 100 prestigious industry awards since 2014

Important information

The value of an investment and any income from it may fall as well as rise, may be affected by exchange rate fluctuations and you may not get back the amount you originally invested. The information in this factsheet does not constitute an offer of, or an invitation to buy or sell any security. Levels and bases of tax can change. The securities detailed in this factsheet may not be suitable for all investors. The model portfolio is applied to client accounts by the platform provider but it may take some time for the client accounts to mirror the model. Please note that the calculated OCF from FE Analytics may vary from that stated by your chosen platform provider. Bordier & Cie (UK) PLC recommends that you seek the advice of your financial adviser.

Issued by Bordier & Cie (UK) PLC, 23 King Street, St James's, London SW1Y 6QY. Authorised and regulated by the Financial Conduct Authority. Incorporated in England No. 1583393, registered office as above.