# Strategy details

Inception	2 July 2012
Min. initial investment	£20,000
Rebalancing strategy (min.)	Quarterly
Currency	£ GBP
Annual yield (current)	0.96%
Annualised volatility	11.37%

Annualised 3-year volatility data as at 31.05.25

#### Charges

Annual management char	ge 0.75%
Ongoing charges figure	0.74%

# Investment objective

To build capital in real (inflation-adjusted) terms over the medium to longer term. Investors should expect a high correlation to stock market behaviour and rewards, and be entirely comfortable with substantial volatility and very limited protection in times of market weakness.

#### Risk profile

The strategy is managed with a maximum target of 100% equity market exposure and is categorised as a Bordier Risk Profile 5.



#### **About the Managed Portfolio Service**

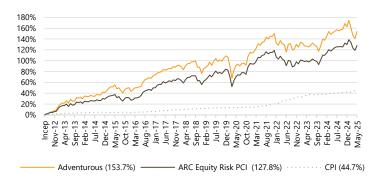
Our Managed Portfolio Service ('MPS') has been awarded the maximum Defaqto 5 stars as a solution for advisers to manage client assets directly with Bordier UK. The service offers five actively managed investment strategies ranging from Defensive to Adventurous. Each strategy has a different level of risk and potential return, with risk categorised by equity market exposure that increases in increments of 20% for each strategy, and the ability to select an income option to benefit from regular income from the strategy as well as potential long-term capital growth.

### Investment update

May was a strong month for equity markets with the MSCI World Index rising 5% in sterling terms. The key positive driver was some easing in trade policy tensions between the US and China. Coolerthan-expected inflation data in the US was also supportive to market sentiment. The US market led the way in terms of performance with the technology, industrials and consumer discretionary sectors particularly strong. Small-cap stocks also outperformed as sentiment on the economy improved and also on the expectation of supportive tax and regulatory initiatives announced in the US House of Representatives' reconciliation bill. Corporate earnings announcements remain generally encouraging across developed markets. All major equity markets performed well over the month, albeit the UK market lagged somewhat largely due to its inherent 'value' bias and the relative underperformance of sectors such as healthcare and resources. While sentiment improved markedly in May there is still much uncertainty, with President Trump threatening a 50% tariff on the EU. UK/EU discussions on the current trading framework took place with initial estimates of what might be agreed suggesting a muted economic benefit to the UK. It was a volatile month for fixed income markets. Despite the softer inflation data, sovereign bond yields rose mid-month on fiscal concerns, notably in the US where treasuries were downgraded by Moody's. Bond markets recovered toward the end of the month as a result of easing trade tensions and lessening inflation concerns, and most areas of high yield and investment grade credit posted positive returns. No changes have been made over the month and the strategy remains at the top end of its allowable equity range. Our decision to maintain equity exposure during the recent period of volatility has meant that we have captured the market rebound, notably in the US market. Several of our active managers have also significantly outperformed over the month, helped by the strength in mid and small caps. Within the defensive element of our portfolios, we have seen continued impressive risk-adjusted performance from our alternatives funds, which outperformed key bond indices and continue to provide positive returns and downside protection in periods of market volatility.

#### **Performance**

#### Inception performance



#### Cumulative performance

	1yr	3yr	5yr	10yr
Adventurous (98% eq.)	0.9%	10.7%	32.8%	63.0%
ARC Equity Risk PCI (70-110% eq.)	3.2%	13.7%	33.8%	65.2%
CPI	3.2%	14.4%	27.4%	38.1%

#### Annualised performance

	1yr	3yr	5yr	10yr
Adventurous (98% eq.)	0.9%	3.4%	5.8%	5.0%
ARC Equity Risk PCI (70-110% eq.)	3.2%	4.4%	6.0%	5.1%
CPI	3.2%	4.6%	5.0%	3.3%

# Discrete performance

	YTD	2024	2023	2022	2021	2020
Adventurous (98% eq.)	-3.5%	9.1%	6.2%	-10.5%	15.4%	2.6%
ARC Equity Risk PCI (70-110% eq.)	-0.9%	9.3%	8.3%	-11.4%	12.3%	5.8%
CPI	1.9%	2.6%	3.9%	10.5%	5.4%	0.7%

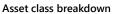
Source: Bordier UK & FE Analytics as at 31.05.25.

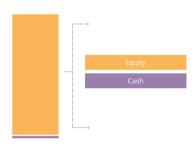
Bordier UK returns net of 0.75% AMC. VAT applied to AMC from inception (02.07.12) until 31.08.21. Latest ARC PCI data is provisional. Past performance is not a guide to future results. See full risk warning overleaf.

# **Asset allocation**

#### Sector breakdown







Note: For illustrative purposes only.

# % Fund 2 Fidelity Ameri

12

45 7

18

Sector

Cash

UK equity (income)

UK equity (growth)

European equity

Japanese equity

Asia-Pacific ex Japan equity

Thematic and global equity

**US** equity

Fund	%
Fidelity American Growth	8
Premier Miton US Opportunities	8
Arbrook American Equities	7
Invesco Asian	7
Schroder ISF Asian Total Return	7
Vanguard Japan Stock Index	7
Artemis US Select	6
Findlay Park American	6
JOHCM UK Growth	6
Ninety One UK Alpha	6

Top 10 holdings

Source: FE Analytics as at 31.05.25

#### Contact us

For further information on this strategy or any of our other investment services please contact a member of our sales team:

t: +44 (0)20 7667 6600

e: sales@bordieruk.com

w: bordieruk.com







Bordier & Cie (UK) PLC | Wealth and Investment Management 23 King Street | St James's | London SW1Y 6QY Corporate winner or shortlisted for over 100 prestigious industry awards since 2014

# Important information

The value of an investment and any income from it may fall as well as rise, may be affected by exchange rate fluctuations and you may not get back the amount you originally invested. The information in this factsheet does not constitute an offer of, or an invitation to buy or sell any security. Levels and bases of tax can change. The securities detailed in this factsheet may not be suitable for all investors. The model portfolio is applied to client accounts by the platform provider but it may take some time for the client accounts to mirror the model. Bordier & Cie (UK) PLC recommends that you seek the advice of your financial adviser.

Issued by Bordier & Cie (UK) PLC, 23 King Street, St James's, London SW1Y 6QY. Authorised and regulated by the Financial Conduct Authority. Incorporated in England No. 1583393, registered office as above.