Risk Targeted Managed Service Risk Targeted 4 (RT 4)

April 2025

Strategy details

1 March 2016
£20,000
£1,000
Quarterly
£ GBP
2.74%

Charges

Annual management charge (direct)0.75%Annual management charge (platform)*0.30%Ongoing charges figure0.52%

*Not including platform fees.

Investment objective

To assist investors looking to preserve their capital in real (inflation-adjusted) terms over the medium to longer term but who feel comfortable with some moderate fluctuation in values.

Risk profile

The strategy is managed in accordance with Dynamic Planner risk profile 4 and is part of their Risk Target Managed ('RTM') offering. The strategy's expected volatility is targeted to stay within the assigned Dynamic Planner risk profile's boundaries.



About the Risk Targeted Managed Service

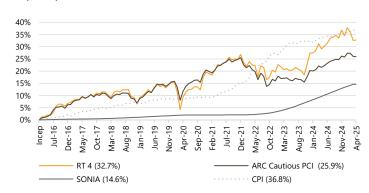
Our Risk Targeted ('RT') Managed Service consists of five actively managed investment growth strategies (Risk Targeted 3-7). Each strategy has a different level of risk and expected return, and are rigorously mapped within the volatility boundaries assigned to specific Dynamic Planner risk profiles (RTM 3-7).

Investment update

April saw some substantial moves in equity markets as President Trump's tariff announcements swayed market sentiment. Bonds were also volatile, however, the benchmark Barclays Global Aggregate Bond Index ended the month up and the sector continues to provide valuable diversification benefits. The US dollar weakened a further 3% against sterling over the month, significantly impacting returns on the dollar-denominated assets held in portfolios. Equity markets sold off sharply after the now infamous 'Liberation Day' tariff announcements, which proved to be broader and more substantial than expected. Heightened concerns about the impact on the US economy also led to general weakness in the more domestically orientated smaller company area of the market. Later in the month, President Trump announced a 90-day pause on most of his tariff proposals, together with some significant exemptions. This apparent softening in his stance was sufficient to drive a rally in stockmarkets, to the extent that the MSCI World Index ended the month only marginally down. Bond markets also recovered. The European Central Bank cut rates again by 25 basis points and expectations are for both the eurozone and the UK to cut rates further to support fragile levels of growth. Amongst all the recent turmoil in equity markets we have chosen to retain our exposure and ride out a period of extreme volatility. The risk of being whipsawed by recent volatility is huge and we have chosen to take a slightly longer-term view. While we haven't moved allocations within equities, we have taken some fixed income risk out of portfolios until the path for interest rates becomes a little clearer, at which point we will either reinvest back into the fixed income market or potentially into alternative investment funds. The strategy remains at the upper end of its corresponding Dynamic Planner risk profile. We think that having some cash on the sidelines at present is prudent and gives us some optionality during a very uncertain period. While the short-term outlook remains very uncertain, there are a number of potential catalysts for a continued improvement in market sentiment. We will likely see negotiations leading to revisions and exemptions in the current proposed tariff backdrop.

Performance

Inception performance



Cumulative performance

	1yr	3yr	5yr	10yr
RT 4	2.8%	8.4%	21.3%	-
ARC Cautious PCI (10-50% eq.)	3.6%	4.4%	12.7%	-
SONIA	4.5%	12.2%	12.4%	-
CPI	2.2%	13.8%	25.8%	-

Annualised performance

	1yr	3yr	5yr	10yr
RT 4	2.8%	2.7%	3.9%	-
ARC Cautious PCI (10-50% eq.)	3.6%	1.4%	2.4%	-
SONIA	4.5%	3.9%	2.4%	-
СРІ	2.2%	4.4%	4.7%	-

Discrete performance

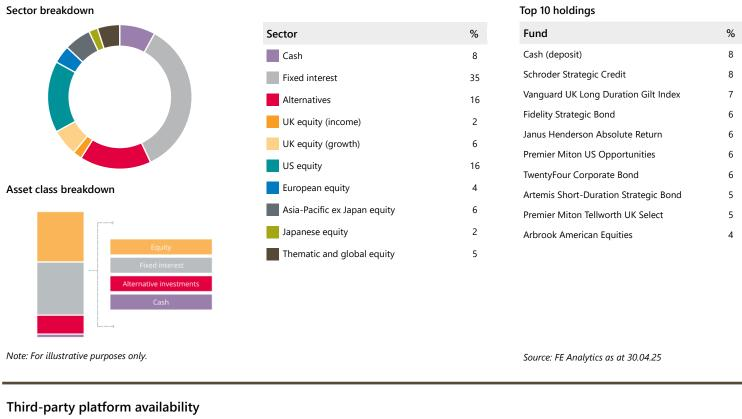
	YTD	2024	2023	2022	2021	2020
RT 4	-1.4%	5.6%	6.5%	-5.7%	6.1%	3.7%
ARC Cautious PCI (10-50% eq.)	0.1%	4.6%	3.7%	-7.6%	4.2%	4.2%
SONIA	1.1%	5.1%	4.4%	1.1%	0.1%	0.2%
CPI	0.7%	2.6%	3.9%	10.5%	5.4%	0.7%

Source: Bordier UK & FE Analytics as at 30.04.25.


Bordier UK returns net of 0.30% AMC. VAT applied to AMC from inception (01.03.16) until 31.08.21. Latest ARC PCI data is provisional. Past performance is not a guide to future results. See full risk warning overleaf.

bordier | ¹⁸⁴⁴

Asset allocation



We work with the following platforms:



Important information

The value of an investment and any income from it may fall as well as rise, may be affected by exchange rate fluctuations and you may not get back the amount you originally invested. The information in this factsheet does not constitute an offer of, or an invitation to buy or sell any security. Levels and bases of tax can change. The securities detailed in this factsheet may not be suitable for all investors. The model portfolio is applied to client accounts by the platform provider but it may take some time for the client accounts to mirror the model. Please note that the calculated OCF from FE Analytics may vary from that stated by your chosen platform provider. Bordier & Cie (UK) PLC recommends that you seek the advice of your financial adviser.

Issued by Bordier & Cie (UK) PLC, 23 King Street, St James's, London SW1Y 6QY. Authorised and regulated by the Financial Conduct Authority. Incorporated in England No. 1583393, registered office as above.