# Strategy details

Inception2 July 2012Min. initial investment£20,000Rebalancing strategy (min.)QuarterlyCurrency£ GBPAnnual yield (current)0.92%Annualised volatility11.04%

Annualised 3-year volatility data as at 31.03.25

## Charges

Annual management charge 0.75% Ongoing charges figure 0.75%

## Investment objective

To build capital in real (inflation-adjusted) terms over the medium to longer term. Investors should expect a high correlation to stock market behaviour and rewards, and be entirely comfortable with substantial volatility and very limited protection in times of market weakness.

#### Risk profile

The strategy is managed with a maximum target of 100% equity market exposure and is categorised as a Bordier Risk Profile 5.



# **About the Managed Portfolio Service**

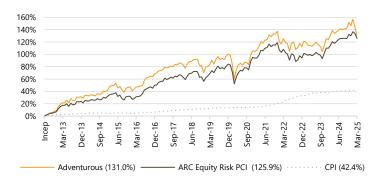
Our Managed Portfolio Service ('MPS') has been awarded the maximum Defaqto 5 stars as a solution for advisers to manage client assets directly with Bordier UK. The service offers five actively managed investment strategies ranging from Defensive to Adventurous. Each strategy has a different level of risk and potential return, with risk categorised by equity market exposure that increases in increments of 20% for each strategy, and the ability to select an income option to benefit from regular income from the strategy as well as potential long-term capital growth.

## Investment update

Continuing concerns over the impact of US tariffs on global trade and inflation heavily impacted equity markets in March. Global equities fell 5% in local currency terms, but by nearly 7% in sterling terms as the US dollar weakened quite significantly. Global bonds also fell over the month, albeit more modestly and with significant dispersion across regions. The US market was most affected by the uncertainty caused by President Trump's haphazard tariff announcements and now significantly lags other key markets so far this year. Consequent growth concerns weighed heavily on smaller companies while the giant technology stocks, which dominate the larger cap end of the US market, also remain under pressure in the face of perceived competition from China. The broader eurozone market declined in March, although it remains in positive territory so far this year as a shift in fiscal policy has driven some optimism on the economy. The UK market also fell c.2% over the month amongst the negative sentiment, however it did largely shrug off the spending cuts announcements from Chancellor Reeves. Asian and emerging markets outperformed their developed market counterparts, ending the month broadly flat in local currency terms. As would generally be expected, sovereign bond returns in each key region have offset gains or losses in equity market returns. Consequently, US treasuries have returned a positive 3% year to date. The US Federal Reserve kept rates on hold at its March meeting but did intimate that it might be more focused on supporting growth than dampening inflation, still leaving the possibility of 50 basis points of cuts before the end of the year. In contrast, the European Central Bank cut rates for the second time this year with the market now expecting a further 60 basis points of cuts over the course of 2025. Despite near-term challenges, we continue to view financial conditions generally as remaining quite supportive for businesses, consumers and investment risk-taking, and expect asset price volatility to subside once greater policy clarity materialises. The risk of being whipsawed by recent price movements is high, so our preference is to sit tight within stockmarkets, maintain the strategy at the top end of its allowable equity range, and ride out this period of uncertainty.

#### **Performance**

## Inception performance



## Cumulative performance

	1yr	3yr	5yr	10yr
Adventurous (98% eq.)	-3.2%	2.6%	43.8%	54.3%
ARC Equity Risk PCI (70-110% eq.)	2.5%	8.5%	48.2%	66.8%
CPI	2.3%	16.1%	25.2%	36.4%

## Annualised performance

	1yr	3yr	5yr	10yr
Adventurous (98% eq.)	-3.2%	0.9%	7.5%	4.4%
ARC Equity Risk PCI (70-110% eq.)	2.5%	2.7%	8.2%	5.2%
CPI	2.3%	5.1%	4.6%	3.2%

# Discrete performance

	YTD	2024	2023	2022	2021	2020
Adventurous (98% eq.)	-6.2%	9.1%	6.2%	-10.5%	15.4%	2.6%
ARC Equity Risk PCI (70-110% eq.)	-1.7%	9.3%	8.3%	-11.4%	12.3%	5.8%
CPI	0.3%	2.6%	3.9%	10.5%	5.4%	0.7%

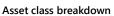
Source: Bordier UK & FE Analytics as at 31.03.25.

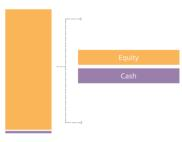
Bordier UK returns net of 0.75% AMC. VAT applied to AMC from inception (02.07.12) until 31.08.21. Latest ARC PCI data is provisional. Past performance is not a guide to future results. See full risk warning overleaf.

# **Asset allocation**

#### Sector breakdown







Note: For illustrative purposes only.

#### % Sector Cash 2 UK equity (income) 4 UK equity (growth) 12 **US** equity 45 7 European equity Asia-Pacific ex Japan equity 18 Japanese equity Thematic and global equity

#### Top 10 holdings

-	
Fund	%
Fidelity American Growth	8
Premier Miton US Opportunities	8
Arbrook American Equities	7
Invesco Asian	7
Schroder ISF Asian Total Return	7
Vanguard Japan Stock Index	7
Artemis US Select	6
Findlay Park American	6
JOHCM UK Growth	6
Ninety One UK Alpha	6

Source: FE Analytics as at 31.03.25

#### Contact us

For further information on this strategy or any of our other investment services please contact a member of our sales team:

t: +44 (0)20 7667 6600

e: sales@bordieruk.com

w: bordieruk.com







Bordier & Cie (UK) PLC | Specialist Investment Manager 23 King Street | St James's | London SW1Y 6QY Corporate winner or shortlisted for over 100 prestigious industry awards since 2014

# Important information

The value of an investment and any income from it may fall as well as rise, may be affected by exchange rate fluctuations and you may not get back the amount you originally invested. The information in this factsheet does not constitute an offer of, or an invitation to buy or sell any security. Levels and bases of tax can change. The securities detailed in this factsheet may not be suitable for all investors. The model portfolio is applied to client accounts by the platform provider but it may take some time for the client accounts to mirror the model. Bordier & Cie (UK) PLC recommends that you seek the advice of your financial adviser.

Issued by Bordier & Cie (UK) PLC, 23 King Street, St James's, London SW1Y 6QY. Authorised and regulated by the Financial Conduct Authority. Incorporated in England No. 1583393, registered office as above.