# **Key information**

## Strategy details

Inception 2 June 2011

Minimum initial investment £1,000

Rebalancing strategy (minimum) Quarterly

Currency £ GBP

Annual management charge 0.30%

Annual yield (current) 1.26%

## **Annualised volatility and OCF**

Bordier Adventurous 10.91% Ongoing charges figure ('OCF') 0.82%

Annualised 3-year volatility data as at 31.03.24\* - Source: FE Analytics \*VAT applied to AMC from inception (02.06.11) until 31.08.21

#### **Investment update - March**

March concluded an excellent first guarter of the year for equity markets with the MSCI World Index up a further 3.4% in sterling terms. Markets remain encouraged by economic data pointing to a resilient economic backdrop, particularly in the US. The Japanese market continues to perform strongly as investors increasingly see value opportunities as the health of the economy and corporate sector continue to improve. Resilient economic data and cautious rhetoric from central banks continues to cause some volatility in fixed income markets. March, however, saw some positive returns across both sovereign and corporate bonds against a mixed inflation backdrop. The European Central Bank has flagged a possible interest rate cut in June, dependent on wage growth continuing to moderate, and the expectation for the number of rate cuts in the US this year has now fallen to three. No changes were made over the month as the strategy remains at the top end of its allowable equity range. The US and Asia, now including Japan, remain our favoured regions for stockmarket exposure - these markets offer the best combination of plentiful superior growth opportunities, valuations, and access to longer-term beneficiaries of domestic demand and structural recovery potential. Exposure to European markets, including the UK, is also merited based on cheap valuations and future recovery potential. Within fixed income, our shifts made during 2023 and early 2024 to increase exposure to fixed interest investments are beginning to pay off as reductions in inflation and more certainty over interest rate cuts come into view. Exposure to alternative investments has been reduced in the past year to fund increased allocations to bond markets, but they have not lost their fundamental appeal.

#### **Discretionary manager**

Bordier & Cie (UK) PLC 23 King Street St James's London SW1Y 6QY t: +44 (0)20 7667 6600 w: www.bordieruk.com

## **Platform Managed Portfolio Service**

Our Platform Managed Portfolio Service ('PMPS') has been awarded the maximum Defaqto 5 stars as a solution for advisers to manage client assets on a third-party platform. The service offers five investment growth strategies ranging from Defensive to Adventurous and is available on the following platforms: abrdn, Aviva, Fidelity, Fusion, Hubwise, James Hay, M&G Wealth, Nucleus, Praemium, Quilter, Scottish Widows, 7IM, Transact and Wealthtime.

#### **Investment objective**

To build capital in real (inflation-adjusted) terms over the medium to longer term. Investors should expect a high correlation to stock market behaviour and rewards, and be entirely comfortable with substantial volatility and very limited protection in times of market weakness.

#### Risk profile

The strategy is managed with a maximum target of 100% equity market exposure and is categorised as a Bordier Risk Profile 5 and Defaqto Risk Rating 8 (Adventurous).





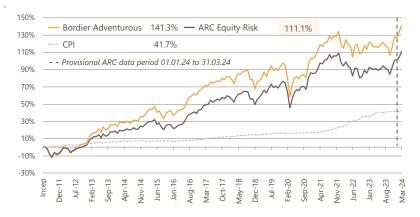
#### Discrete performance

	YTD	2023	2022	2021	2020	2019
PMPS Adventurous (98% eq.)	6.0%	6.8%	-8.8%	15.1%	2.8%	17.9%
ARC Equity Risk PCI (70-110% eq.)	5.0%	8.3%	-11.4%	12.3%	5.8%	18.0%
СРІ	0.1%	3.9%	10.5%	5.4%	0.7%	1.3%

## **Cumulative performance**

	1yr	3yr	5yr	10yr
PMPS Adventurous (98% eq.)	11.8%	14.4%	33.8%	87.8%

## **Inception performance**



Source: FE Analytics as at 31.03.24. Bordier UK figures net of 0.30% AMC. VAT applied to AMC from inception until 31.08.21. Highlighted ARC figures are provisional. Past performance is not a guide to future results. See full risk warning overleaf.



# About Bordier UK

Bordier & Cie (UK) PLC ('Bordier UK') is a specialist investment manager that promotes a long-standing culture of consistency and excellence, whether in the performance of our portfolios, the service given by our staff or the quality of our reporting.

Bordier UK focuses on managing the wealth of individuals, families and trustees. We manage portfolios for pensions, trusts, charities, offshore bonds, livery companies, institutions and welfare committees, as well as investments from our own staff. Working alongside professional advisers and managing investment solutions on behalf of their clients is core to the Bordier UK business.

Bordier UK was previously known as Berry Asset Management, one of the country's most widely respected private portfolio management firms. The team that led Berry Asset Management continue to run the business to this day.

Bordier UK is part of the Bordier Group. The Bordier Group is built on solid foundations, with a strong Tier 1 capital ratio of 35.9%. Established in Geneva in 1844, the Bordier Group operates in six countries across three continents, managing assets of circa £15.2bn for approximately 4,400 families (Source: Bordier & Cie as at 31 December 2023).



## **Contact us**

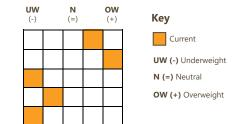
For further information on this strategy or any of our other investment services please contact a member of our sales team:

**t:** +44 (0)20 7667 6600 e: sales@bordieruk.com w: www.bordieruk.com

Bordier & Cie (UK) PLC Specialist Investment Manager 23 King Street | St James's | London SW1Y 6QY

#### **Headline asset allocation**

Summary of current Bordier UK Investment Committee positioning



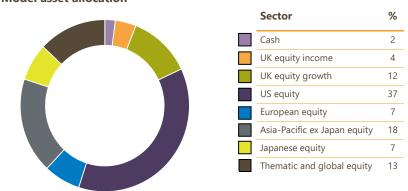
As at 31.03.24

# **Headline positioning**

Property

- The strategies remain at the upper end of their allowable equity range as we remain broadly optimistic about the economic outlook for the second half of 2024.
- We have trimmed our commitment to the US market and some thematic funds in favour of exposure to Europe and an increased allocation to Japan (excluding Defensive) where opportunities have arisen.
- We continue to allocate to inflation-linked bond funds, actively managed strategic bond funds and 'market neutral' alternative investments, which continue to act as good portfolio stabilisers, diversifiers of risk and sources of return.
- Cash exposure remains low and there continues to be focus on high levels of liquidity in everything that we own.

#### Model asset allocation



# Top 10 holdings

Holding	%	Holding	%
Arbrook American Equities	8	TM Crux UK Special Situations	6
Artemis US Select	8	Jupiter European	5
Premier Miton US Opportunities	8	M&G North American Dividend	5
Invesco Asian	7	Sanlam Global Artificial Intelligence	5
Ninety One UK Alpha	6	AXA Framlington American Growth	4

As at 31.03.24

Risk warning: The value of an investment and any income from it may fall as well as rise, may be affected by exchange rate fluctuations and you may not get back the amount you originally invested. The information in this factsheet does not constitute an offer of, or an invitation to buy or sell any security. Levels and bases of tax can change. The securities detailed in this factsheet may not be suitable for all investors. The model portfolio is applied to client accounts by the platform provider but it may take some time for the client accounts to mirror the model. Please note that the calculated OCF from FE Analytics may vary from that stated by your chosen platform provider. Bordier & Cie (UK) PLC recommends that you seek the advice of your financial adviser.

Issued by Bordier & Cie (UK) PLC, 23 King Street, St James's, London SW1Y 6QY. Authorised and regulated by the Financial Conduct Authority. Incorporated in England No. 1583393, registered office as FACTSHEET/20240510/1.0

