March 2024

Strategy details

Inception	1 March 2016
Min. initial investment (direct)	£20,000
Min. initial investment (platform)	£1,000
Rebalancing strategy (min.)	Quarterly
Currency	£ GBP
Annual yield (current)	2.70%

Charges

Annual management charge (direct)0.75%Annual management charge (platform)*0.30%Ongoing charges figure0.45%

*Not including platform fees.

Investment objective

To build capital in real (inflation-adjusted) terms over the medium to longer term. Investors should expect reasonable correlation to stockmarket behaviour and rewards, including quite sharp fluctuations in values, but also some protection in times of market weakness.

Risk profile

The strategy is managed in accordance with Dynamic Planner risk profile 5, with the strategy's expected volatility targeted to stay within the assigned Dynamic Planner risk profile's boundaries.



About the Hybrid Passive Risk Targeted Managed Service

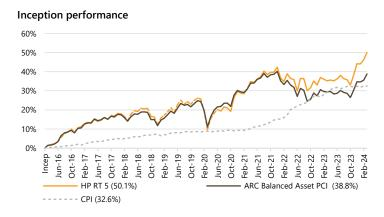
Our Hybrid Passive Risk Targeted ('RT') Managed Service consists of five actively managed investment strategies (Hybrid Passive RT 3-7) that provide lower cost access to our discretionary fund management capabilities through the combination of active and passive collective investments. Each strategy has a different level of risk and expected return, and are rigorously mapped within the volatility boundaries assigned to specific Dynamic Planner risk profiles (RTM 3-7). The service provides a solution that, when cost considerations are paramount, does not compromise on quality.

bordier | ¹⁸⁴⁴

Investment update

March concluded an excellent first quarter of the year for equity markets with the MSCI World Index up a further 3.4% in sterling terms. Markets remain encouraged by economic data pointing to a resilient economic backdrop, particularly in the US. The Japanese market continues to perform strongly as investors increasingly see value opportunities as the health of the economy and corporate sector continue to improve. Resilient economic data and cautious rhetoric from central banks continues to cause some volatility in fixed income markets. March, however, saw some positive returns across both sovereign and corporate bonds against a mixed inflation backdrop. The European Central Bank has flagged a possible interest rate cut in June, dependent on wage growth continuing to moderate, and the expectation for the number of rate cuts in the US this year has now fallen to three. No changes were made over the month as the strategy remains aligned to its corresponding Dynamic Planner risk profile. The US and Asia, now including Japan, remain our favoured regions for stockmarket exposure - these markets offer the best combination of plentiful and superior growth opportunities, attractive valuations, and access to longer-term beneficiaries of domestic demand and structural recovery potential. Exposure to European markets, including the UK, is also merited based on cheap valuations and future recovery potential. Within fixed income, our shifts made during 2023 and early 2024 to increase exposure to fixed interest investments are beginning to pay off as reductions in inflation and more certainty over interest rate cuts come into view. Exposure to alternative investments has been reduced in the past year to fund increased allocations to bond markets, but they have not lost their fundamental appeal.

Performance



Cumulative performance

	1yr	3yr	5yr [*]	10yr [*]
HP RT 5	11.0%	14.5%	26.1%	-
ARC Balanced Asset PCI (30-70% eq.)	7.3%	6.0%	18.1%	-
CPI	2.6%	20.9%	23.6%	-

Annualised performance

	1yr	3yr	5yr [*]	10yr*
HP RT 5	11.0%	4.6%	4.7%	-
ARC Balanced Asset PCI (30-70% eq.)	7.3%	2.0%	3.4%	-
CPI	2.6%	6.5%	4.3%	-

Discrete performance

	YTD	2023	2022	2021	2020*	2019*
HP RT 5	4.1%	8.3%	-6.5%	9.8%	2.8%	12.2%
ARC Balanced Asset PCI (30-70% eq.)	3.0%	5.8%	-9.1%	7.6%	4.3%	11.7%
CPI	0.1%	3.9%	10.5%	5.4%	0.7%	1.3%

*Performance from inception (01.03.16) to 30.06.20 is simulated past performance based on back-tested data (represented by the orange dashed line).

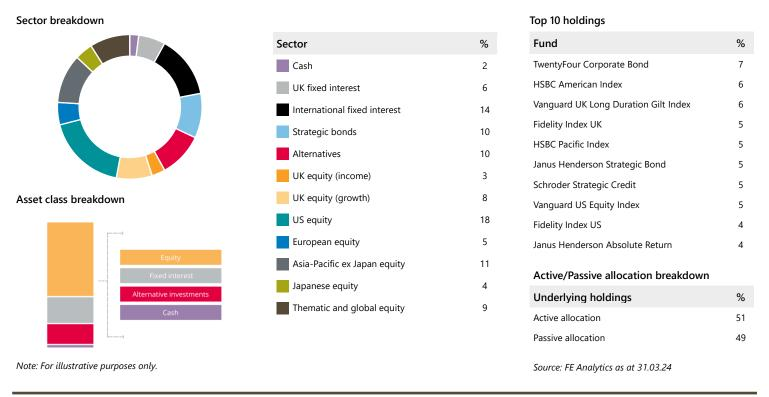
Source: Bordier UK & FE Analytics as at 31.03.24.

Bordier UK returns net of 0.30% AMC. VAT applied to AMC from inception until 31.08.21. Latest ARC PCI data is provisional. Past performance is not a guide to future results. See full risk warning overleaf.

Hybrid Passive Risk Targeted Managed Service Hybrid Passive Risk Targeted 5 (HP RT 5)


bordier | ¹⁸⁴⁴

Asset allocation



Third-party platform availability

We work with the following platforms:



Important information

The value of an investment and any income from it may fall as well as rise, may be affected by exchange rate fluctuations and you may not get back the amount you originally invested. The information in this factsheet does not constitute an offer of, or an invitation to buy or sell any security. Levels and bases of tax can change. The securities detailed in this factsheet may not be suitable for all investors. The model portfolio is applied to client accounts by the platform provider but it may take some time for the client accounts to mirror the model. Please note that the calculated OCF from FE Analytics may vary from that stated by your chosen platform provider. Bordier & Cie (UK) PLC recommends that you seek the advice of your financial adviser.

Issued by Bordier & Cie (UK) PLC, 23 King Street, St James's, London SW1Y 6QY. Authorised and regulated by the Financial Conduct Authority. Incorporated in England No. 1583393, registered office as above.