Key information

Strategy details

Inception 2 July 2012

Minimum initial investment £20,000

Rebalancing strategy (minimum) Quarterly

Currency £ GBP

Annual management charge 0.75%

Annual yield (current) 2.94%

Annualised volatility and OCF

Bordier Defensive 4.71% Ongoing charges figure ('OCF') 0.59%

Annualised 3-year volatility data as at 29.02.24* - Source: FE Analytics *VAT applied to AMC from inception (02.07.12) until 31.08.21

Investment update - February

February was a positive month overall for equity markets with all major developed market indices rising. Emerging markets also rose quite strongly. In contrast, most areas of the fixed income market fell over the month. The key positive driver for equities was a continued stream of better-than-expected earnings announcements, most notably in the US. The US economy also continues to prove resilient as manufacturing and labour data served to push the S&P 500 Index higher. European markets rose just under 3%, encouraged by some better economic data. The backdrop of unexpectedly resilient economic growth shaped a more hawkish view over the month, which put pressure on fixed income markets. We remain optimistic on the outlook for equities, which should be well supported by an improving earnings and economic outlook over the course of this year and into 2025. Therefore, no changes were made over the month as the strategy remains at the top end of its allowable equity range. We retain core allocations to the US and Asia, which we believe offer the prospect of superior economic and earnings growth looking ahead, however it is encouraging to see real strength from Japan, which we allocated to last year. We continue to look to skew portfolios to themes that we believe will enjoy superior levels of growth going forward, such as companies set to benefit from the structural growth in sustainable energy and from advances in artificial intelligence.

Discretionary manager

Bordier & Cie (UK) PLC 23 King Street St James's London SW1Y 6QY t: +44 (0)20 7667 6600

w: www.bordieruk.com

Managed Portfolio Service

Our Managed Portfolio Service ('MPS') has been awarded the maximum Defaqto 5 stars as a solution for advisers to manage client assets directly with Bordier UK. There are five actively managed investment strategies to choose from, each with its own risk profile and the ability to select an income option to benefit from regular income from the strategy as well as potential long-term capital growth.

Investment objective

To preserve capital in real (inflation-adjusted) terms over the medium to longer term. Investors should expect low levels of reward and a low correlation to stock market behaviour, including modest fluctuations in values.

Risk profile

The strategy is managed with a maximum target of 20% equity market exposure and is categorised as a **Bordier Risk Profile 1**.



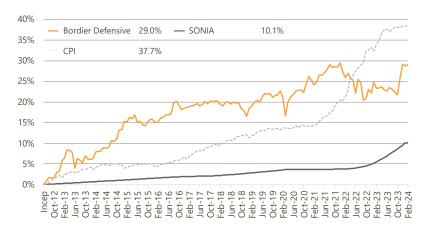
Discrete performance

| | YTD | 2023 | 2022 | 2021 | 2020 | 2019 |
|-------------------------|-------|------|-------|------|------|------|
| MPS Defensive (20% eq.) | -0.1% | 5.7% | -5.6% | 2.6% | 3.6% | 4.6% |
| SONIA | 0.5% | 4.4% | 1.1% | 0.1% | 0.2% | 0.7% |
| CPI | -0.5% | 3.9% | 10.5% | 5.4% | 0.7% | 1.3% |

Cumulative performance

| | 1yr | 3yr | 5yr | 10yr |
|-------------------------|------|------|------|-------|
| MPS Defensive (20% eq.) | 4.6% | 3.9% | 8.4% | 20.1% |

Inception performance



Source: FE Analytics as at 29.02.24.
Bordier UK figures net of 0.75% AMC. VAT applied to AMC from inception until 31.08.21.
Past performance is not a guide to future results. See full risk warnings overleaf.



About Bordier UK

Bordier & Cie (UK) PLC ('Bordier UK') is a specialist investment manager that promotes a long-standing culture of consistency and excellence, whether in the performance of our portfolios, the service given by our staff or the quality of our reporting.

Bordier UK focuses on managing the wealth of individuals, families and trustees. We manage portfolios for pensions, trusts, charities, offshore bonds, livery companies, institutions and welfare committees, as well as investments from our own staff. Working alongside professional advisers and managing investment solutions on behalf of their clients is core to the Bordier UK business.

Bordier UK was previously known as Berry Asset Management, one of the country's most widely respected private portfolio management firms. The team that led Berry Asset Management continue to run the business to this day.

Bordier UK is part of the Bordier Group. The Bordier Group is built on solid foundations, with a strong Tier 1 capital ratio of 35%. Established in Geneva in 1844, the Bordier Group operates in six countries across three continents, managing assets of circa £14.5bn for approximately 4,400 families (Source: Bordier & Cie as at 30 June 2023).



Contact us

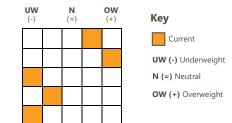
For further information on this strategy or any of our other investment services please contact a member of our sales team:

t: +44 (0)20 7667 6600 e: sales@bordieruk.com w: www.bordieruk.com

Bordier & Cie (UK) PLC Specialist Investment Manager 23 King Street | St James's | London SW1Y 6QY

Headline asset allocation

Summary of current Bordier UK Investment Committee positioning

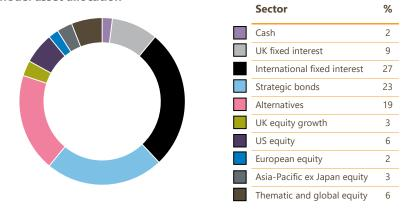


As at 29.02.24

Headline positioning

- The strategies remain at the top end of their allowable equity range as we remain broadly optimistic about the economic outlook for the second half of 2024.
- We have trimmed our commitment to the US market and some thematic funds in favour of exposure to Europe and an increased allocation to Japan (excluding Defensive) where opportunities have arisen.
- We continue to allocate to inflation-linked bond funds, actively managed strategic bond funds and 'market neutral' alternative investments, which continue to act as good portfolio stabilisers, diversifiers of risk and sources of return.
- Cash exposure remains low and there continues to be focus on high levels of liquidity in everything that we own.

Model asset allocation



Top 10 holdings

| Holding | % | Holding | % |
|--------------------------------------|----|---|---|
| Vanguard Global Bond Index | 10 | TM Tellworth UK Select | 7 |
| Vanguard UK Long Duration Gilt Index | 9 | Vanguard UK Investment Grade Bond Index | 7 |
| Fidelity Strategic Bond | 8 | Janus Henderson Absolute Return | 6 |
| Schroder Strategic Bond | 8 | Man GLG Alpha Select Alternative | 6 |
| Janus Henderson Strategic Bond | 7 | abrdn Global Inflation Linked Bond | 5 |

As at 29.02.24

Risk warning: The value of an investment and any income from it may fall as well as rise, may be affected by exchange rate fluctuations and you may not get back the amount you originally invested. The information in this factsheet does not constitute an offer of, or an invitation to buy or sell any security. Levels and bases of tax can change. The securities detailed in this factsheet may not be suitable for all investors. Bordier & Cie (UK) PLC recommends that you seek the advice of your financial adviser.

Issued by Bordier & Cie (UK) PLC, 23 King Street, St James's, London SW1Y 6QY. Authorised and regulated by the Financial Conduct Authority. Incorporated in England No. 1583393, registered office as FACTSHEET/20240321/1.0 above.

