February 2024

Strategy details

1 March 2016
£20,000
£1,000
Quarterly
£ GBP
2.32%

Charges

Annual management charge (direct)0.75%Annual management charge (platform)0.30%Ongoing charges figure0.42%

*Not including platform fees.

Investment objective

To build capital in real (inflation-adjusted) terms over the medium to longer term. Investors should expect a high correlation to stockmarket behaviour and rewards, including significant fluctuations in value, with only moderate protection in times of market weakness.

Risk profile

The strategy is managed in accordance with Dynamic Planner risk profile 6, with the strategy's expected volatility targeted to stay within the assigned Dynamic Planner risk profile's boundaries.



About the Hybrid Passive Risk Targeted Managed Service

Our Hybrid Passive Risk Targeted ('RT') Managed Service consists of five actively managed investment strategies (Hybrid Passive RT 3-7) that provide lower cost access to our discretionary fund management capabilities through the combination of active and passive collective investments. Each strategy has a different level of risk and expected return, and are rigorously mapped within the volatility boundaries assigned to specific Dynamic Planner risk profiles (RTM 3-7). The service provides a solution that, when cost considerations are paramount, does not compromise on quality.

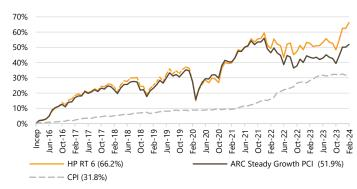
bordier | ¹⁸⁴⁴

Investment update

February was a positive month overall for equity markets with all major developed market indices rising. Emerging markets also rose quite strongly. In contrast, most areas of the fixed income market fell over the month. The key positive driver for equities was a continued stream of better-thanexpected earnings announcements, most notably in the US. The US economy also continues to prove resilient as manufacturing and labour data served to push the S&P 500 Index higher. European markets rose just under 3%, encouraged by some better economic data. The backdrop of unexpectedly resilient economic growth shaped a more hawkish view over the month, which put pressure on fixed income markets. We remain optimistic on the outlook for equities, which should be well supported by an improving earnings and economic outlook over the course of this year and into 2025. Therefore, no changes were made over the month as the strategy remains at the upper end of its Dynamic Planner risk profile. We retain core allocations to the US and Asia, which we believe offer the prospect of superior economic and earnings growth looking ahead, however it is encouraging to see real strength from Japan, which we allocated to last year. We continue to look to skew portfolios to themes that we believe will enjoy superior levels of growth going forward, such as companies set to benefit from the structural growth in sustainable energy and from advances in artificial intelligence.

Performance

Inception performance



Cumulative performance

	1yr	3yr	5yr [*]	10yr [*]
HP RT 6	8.9%	19.0%	33.0%	-
ARC Steady Growth PCI (50-90% eq.)	5.9%	8.2%	23.4%	-
CPI	2.8%	20.5%	23.1%	-

Annualised performance

	1yr	3yr	5yr [*]	10yr*
HP RT 6	8.9%	6.0%	5.9%	-
ARC Steady Growth PCI (50-90% eq.)	5.9%	2.7%	4.3%	-
CPI	2.8%	6.4%	4.3%	-

Discrete performance

	YTD	2023	2022	2021	2020*	2019*
HP RT 6	2.3%	9.5%	-6.9%	13.8%	2.1%	15.5%
ARC Steady Growth PCI (50-90% eq.)	1.2%	7.2%	-10.2%	10.2%	4.6%	15.0%
CPI	-0.5%	3.9%	10.5%	5.4%	0.7%	1.3%

*Performance from inception (01.03.16) to 30.06.20 is simulated past performance based on back-tested data (represented by the orange dashed line).

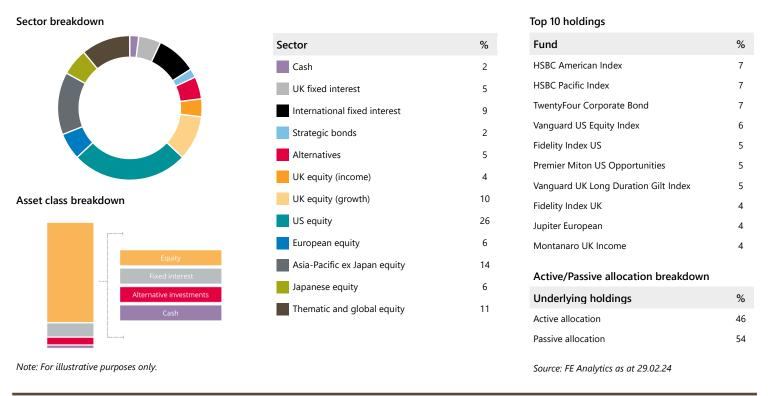
Source: Bordier UK & FE Analytics as at 29.02.24.

Bordier UK returns net of 0.30% AMC. VAT applied to AMC from inception until 31.08.21. Latest ARC PCI data is provisional. Past performance is not a guide to future results. See full risk warning overleaf.

Hybrid Passive Risk Targeted Managed Service Hybrid Passive Risk Targeted 6 (HP RT 6)


bordier | ¹⁸⁴⁴

Asset allocation



Third-party platform availability

We work with the following platforms:



Important information

The value of an investment and any income from it may fall as well as rise, may be affected by exchange rate fluctuations and you may not get back the amount you originally invested. The information in this factsheet does not constitute an offer of, or an invitation to buy or sell any security. Levels and bases of tax can change. The securities detailed in this factsheet may not be suitable for all investors. The model portfolio is applied to client accounts by the platform provider but it may take some time for the client accounts to mirror the model. Please note that the calculated OCF from FE Analytics may vary from that stated by your chosen platform provider. Bordier & Cie (UK) PLC recommends that you seek the advice of your financial adviser.

Issued by Bordier & Cie (UK) PLC, 23 King Street, St James's, London SW1Y 6QY. Authorised and regulated by the Financial Conduct Authority. Incorporated in England No. 1583393, registered office as above.