Hybrid Passive Risk Targeted Managed Service

Hybrid Passive Risk Targeted 7 (HP RT7)

July 2023

Kev information

Strategy details

Inception	1 March 201
Minimum initial investment (platform)	£1,000
Minimum initial investment (direct)	£20,000
Rebalancing strategy (minimum)	Quarterly
Currency	£ GBP
Annual management charge (platform)	0.30%*
Annual management charge (direct)	0.75%
Annual yield (current)	2.33%
Ongoing charges figure ('OCF')	0.44%

^{*}Not including platform fees

Investment update - July

Equity markets rose over July, driven in part by weakerthan-expected inflation data from the US. This led to hopes that interest rate policy could reverse before the end of the year and increased optimism of a 'soft landing' (i.e. the economy holding up while inflation steadily recedes). However, the monetary backdrop is somewhat complicated as spending moves towards services while goods prices fall. Central banks are unlikely to feel comfortable shifting policy until tight labour markets (and persistent wage growth) show signs of weakening. Markets are encouragement from the most recent earnings updates, which continue to prove resilient and inconsistent with what we would expect to see ahead of a recessionary period. We remain broadly optimistic about the outlook for the second half of the year as investors increasingly start to look to a generally improving economic picture in 2024 - our commitment to equities is therefore maintained, with the strategy remaining at the upper end of its corresponding Dynamic Planner risk profile. We have, however, trimmed our commitment to the US market and some thematic funds in favour of a small re-entry to Europe and an increase to Japan. European equity markets have shown more resilience than anticipated to tough economic conditions and a valuation gap relative to the US is increasingly hard to ignore. Japan is finally showing signs that it can escape from its deflationary malaise of the past few decades.

Discretionary manager

Bordier & Cie (UK) PLC 23 King Street St James's London SW1Y 6QY t: +44 (0)20 7667 6600 w: www.bordieruk.com

Hybrid Passive Risk Targeted Managed Service

The service consists of five actively managed investment strategies, offering lower cost access to our discretionary fund management capabilities, through the combination of active and passive collective investments. The service provides a solution that, when cost considerations are paramount, does not compromise on quality. Investment strategies are monitored by our central Investment Committee to ensure consistency of performance from one portfolio to another. The service is available on the Abrdn, Aegon, Aviva, Fidelity, James Hay, M&G Wealth, Quilter and Transact platforms.

Investment objective

To build capital in real (inflation-adjusted) terms over the medium to longer term. Investors should expect a high correlation to stock market behaviour and rewards, and be entirely comfortable with substantial volatility and very limited protection in times of market weakness.

Risk profile

The strategy is managed in accordance with Dynamic Planner risk profile 7, with the strategy's expected volatility targeted to stay within the assigned Dynamic Planner risk profile's boundaries.

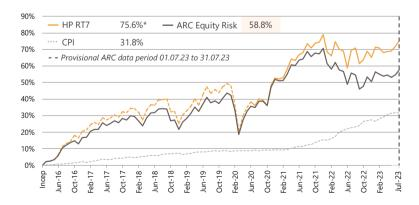
Discrete performance

	YTD	2022	2021	2020 [*]	2019 [*]	2018*
HP RT7	6.1%	-7.6%	17.1%	2.3%	19.2%	-6.8%
ARC Equity Risk PCI	5.0%	-11.4%	12.3%	5.8%	18.0%	-6.5%
CPI	3.4%	10.5%	5.4%	0.7%	1.3%	2.1%

Cumulative performance

	Tyr	3yr	5yr
HP RT7	3.6%	29.1%	25.7%

Inception performance



^{*}Performance from inception (01.03.16) to 30.06.20 is simulated past performance based on back-tested data (represented by orange dashed line).

bordier | 1844

About Bordier UK

Bordier & Cie (UK) PLC ('Bordier UK') is a specialist investment manager that promotes a long-standing culture of consistency and excellence, whether in the performance of our portfolios, the service given by our staff or the quality of our reporting.

Bordier UK focuses on managing the wealth of individuals, families and trustees. We manage portfolios for pensions, trusts, charities, offshore bonds, livery companies, institutions and welfare committees, as well as investments from our own staff. Working alongside professional advisers and managing investment solutions on behalf of their clients is core to the Bordier UK business.

Bordier UK was previously known as Berry Asset Management, one of the country's most widely respected private portfolio management firms. The team that led Berry Asset Management continue to run the business to this day.

Bordier UK is part of the Bordier Group. The Bordier Group is built on solid foundations, with a strong Tier 1 capital ratio of 33.7%. Established in Geneva in 1844, the Bordier Group operates in six countries across three continents, managing assets of circa £14.4bn for approximately 4,200 families (Source: Bordier & Cie as at 31 December 2022).





Contact us

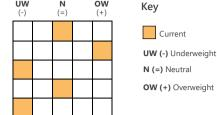
For further information on this strategy or any of our other investment services please contact a member of our sales team:

t: +44 (0)20 7667 6600 e: sales@bordieruk.com

Headline asset allocation

Summary of current Bordier UK Investment Committee positioning

Fixed interest
Equities
Property
Alternative investments
Cash

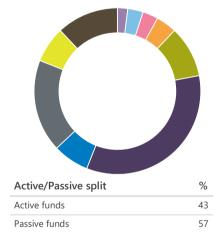


As at 31.07.23

Headline positioning

- The strategies remain at the upper end of their corresponding Dynamic Planner risk profiles as we remain broadly optimistic about the economic outlook for the second half of 2024.
- We have trimmed our commitment to the US market and some thematic funds in favour of exposure to Europe and an increased allocation to Japan (excluding HP RT3) where opportunities have arisen.
- We continue to allocate to inflation-linked bond funds, actively managed strategic bond funds and 'market neutral' alternative investments, which continue to act as good portfolio stabilisers, diversifiers of risk and sources of return
- Cash exposure remains low and there continues to be focus on high levels of liquidity in everything that we own.

Model asset allocation





Top 10 holdings

Holding	%	Holding	%
HSBC Pacific Index	9	Artemis US Select	5
HSBC American Index	8	FTF ClearBridge Global Infrastructure Inc.	5
Fidelity Index US	7	Jupiter European	5
Premier Miton US Opportunities	7	Vanguard Pacific ex-Japan Index	5
Vanguard US Equity Index	7	Fidelity Index Japan	4

As at 31.07.23

Risk warning: The value of an investment and any income from it may fall as well as rise, may be affected by exchange rate fluctuations and you may not get back the amount you originally invested. The information in this factsheet does not constitute an offer of, or an invitation to buy or sell any security. Levels and bases of tax can change. The securities detailed in this factsheet may not be suitable for all investors. The model portfolio is applied to client accounts by the platform provider but it may take some time for the client accounts to mirror the model. Please note that the calculated OCF from FE Analytics may vary from that stated by your chosen platform provider. Bordier & Cie (UK) PLC recommends that you seek the advice of your financial adviser.

Issued by Bordier & Cie (UK) PLC, 23 King Street, St James's, London SW1Y 6QY. Authorised and regulated by the Financial Conduct Authority. Incorporated in England No. 1583393, registered office as above.

FACTSHEET/20230913/1.0