# **Key information**

### Strategy details

Inception	1 March 2016
Minimum initial investment (direct)	£20,000
Minimum initial investment (platform)	£1,000
Rebalancing strategy (minimum)	Quarterly
Currency	£ GBP
Annual management charge (direct)	0.75%
Annual management charge (platform)	0.30%*
Annual yield (current)	1.70%
Ongoing charges figure ('OCF')	0.63%

<sup>\*</sup>Not including platform fees

#### **Investment update - September**

The market sell-off in August continued into September, driven by persistent high inflation, hawkish rhetoric from central banks and downward expectations for economic growth. It was a particularly tumultuous month in the UK. The government's 'minibudget', which set out plans for a larger-than-expected fiscal package and further substantial government borrowing, caused a spike in gilt yields and a dramatic fall in sterling to an historic low of \$1.03. Intervention by the Bank of England, who purchased longer-dated issues in an attempt to stabilise bond prices, led to a modest recovery in gilts by the month's end. The continued hawkish backdrop pushed bond yields significantly higher and prices lower. Both the US Federal Reserve and European Central Bank increased rates by a further 75 bps in September. On a potentially more positive note, the resilience of corporate earnings may suggest that equity markets have priced in much of the bad news. The same can potentially be said of some areas of the fixed interest markets if inflationary pressures are indeed set to recede. As such, no changes were made during the month as we maintain our commitment to equities, which have historically provided the best defence against inflation. The strategy remains at the upper end of its corresponding Dynamic Planner risk profile. At some point the coast may become clearer for fixed interest markets but volatility currently remains extremely high. Until then, allocations to highly liquid 'alternative' investment funds, which exhibit low levels of volatility and function as an effective risk management tool, are being maintained.

#### **Discretionary manager**

Bordier & Cie (UK) PLC 23 King Street St James's London, SW1Y 6QY t: +44 (0)20 7667 6600

**t:** +44 (0)20 7667 6600 **w:** www.bordieruk.com

### **Risk Targeted Managed Service**

Our Risk Targeted ('RT') Managed Service is available directly through our Bordier UK platform or via the Abrdn, Novia and Transact platforms. There are five actively managed investment strategies available, each with different levels of risk and expected return, that are rigorously mapped within a specific Dynamic Planner risk profile tolerance. Each can be held within general investment accounts, ISAs, SIPPs and other wrappers (platform dependent).

### **Investment objective**

To preserve capital in real (inflation-adjusted) terms over the medium to longer term. Investors should expect low levels of reward and a low correlation to stock market behaviour, including modest fluctuations in values.

#### Risk profile

The strategy is managed in accordance with DP risk profile 3 and is part of their Risk Target Managed ('RTM') offering. The strategy's expected volatility is targeted to stay within the assigned DP risk profile's boundaries.

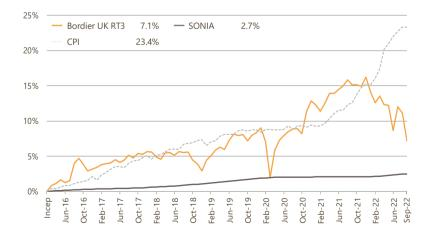
# Discrete performance

	YTD	2021	2020	2019	2018	2017
Bordier UK RT3	-7.8%	3.0%	4.2%	5.3%	-2.6%	2.4%
SONIA	0.6%	0.1%	0.2%	0.7%	0.6%	0.3%
CPI	7.0%	5.4%	0.7%	1 3%	2 1%	2 9%

### **Cumulative performance**

	٠,٠	٠,٠	٠,٠
Bordier UK RT3	-7.0%	-0.9%	2.3%

### **Inception performance**



Source: FE Analytics as at 30.09.22 Bordier UK figures net of 0.30% AMC. VAT applied to AMC from inception (01.03.16) until 31.08.21. Past performance is not a guide to future results. See full risk warning overleaf



# **About Bordier UK**

Bordier & Cie (UK) PLC ('Bordier UK') is a specialist investment manager that promotes a long-standing culture of consistency and excellence, whether in the performance of our portfolios, the service given by our staff or the quality of our reporting.

Bordier UK focuses on managing the wealth of individuals, families and trustees. We manage portfolios for pensions, trusts, charities, offshore bonds, livery companies, institutions and welfare committees, as well as investments from our own staff. Working alongside professional advisers and managing investment solutions on behalf of their clients is core to the Bordier UK business.

Bordier UK was previously known as Berry Asset Management, one of the country's most widely respected private portfolio management firms. The team that led Berry Asset Management continue to run the business to this day.

Bordier UK is part of the Bordier Group. The Bordier Group is built on solid foundations, with a strong Tier 1 capital ratio of 32.1%. Established in Geneva in 1844, the Bordier Group operates in six countries across three continents, managing assets of circa £13.4bn for approximately 4,200 families (Source: Bordier & Cie as at 30 June 2022).





#### **Contact us**

For further information on this strategy or any of our other investment services please contact a member of our sales team:

t: +44 (0)20 7667 6600 e: sales@bordieruk.com w: www.bordieruk.com

Bordier & Cie (UK) PLC
Specialist Investment Manager
23 King Street | St James's | London SW1Y 6QY

#### **Headline asset allocation**

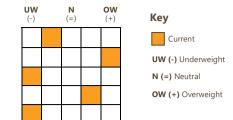
Fixed interest

Equities

Property

Cash

Summary of current Bordier UK Investment Committee positioning



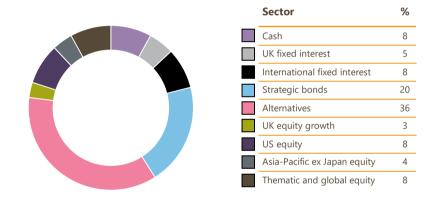
As at 30.09.22

### Headline positioning

Alternative investments

- The strategies remain at the upper end of their corresponding Dynamic Planner risk profiles with good exposure to those parts of the world less likely to be exposed to the economic fall-out from war in Ukraine.
- We have reduced or removed entirely our exposure to Europe and increased our allocation to Asia-Pacific ex Japan, where fundamentals and valuations look fairly attractive, and policy is more supportive for risk assets
- In our lower risk strategies, we continue to favour inflation-linked bond funds, actively managed strategic bond funds and 'market neutral' alternative investments, which continue to act as good portfolio stabilisers, diversifiers of risk and sources of return.
- Cash exposure remains low and there continues to be focus on high levels of liquidity in everything that we own.

#### Model asset allocation



# **Top 10 holdings**

Holding	%	Holding	%
BlackRock Absolute Return Bond	9	TM Tellworth UK Select	7
Artemis Target Return Bond	8	Janus Henderson Absolute Return	6
Cash (deposit)	8	TwentyFour Absolute Return Credit	6
Fidelity Strategic Bond	8	BNY Mellon Global Dynamic Bond	5
Janus Henderson Strategic Bond	7	FTF ClearBridge Global Infrastructure Inc.	5

As at 30.09.22

**Risk warning:** The value of an investment and any income from it may fall as well as rise, may be affected by exchange rate fluctuations and you may not get back the amount you originally invested. The information in this factsheet does not constitute an offer of, or an invitation to buy or sell any security. Levels and bases of tax can change. The securities detailed in this factsheet may not be suitable for all investors. The model portfolio is applied to client accounts by the platform provider but it may take some time for the client accounts to mirror the model. Please note that the calculated OCF from FE Analytics may vary from that stated by your chosen platform provider. Bordier & Cie (UK) PLC recommends that you seek the advice of your financial adviser.

Issued by Bordier & Cie (UK) PLC, 23 King Street, St James's, London SW1Y 6QY. Authorised and regulated by the Financial Conduct Authority. Incorporated in England No. 1583393, registered office as above.

FACTSHEET/20221115/1.0

