Key information

Strategy details

Inception 2 June 2011

Minimum initial investment £1,000

Rebalancing strategy (minimum) Quarterly

Currency £ GBP

Annual management charge 0.30%

Annual yield (current) 1.63%

Annualised volatility and OCF

Bordier Defensive 4.73% Ongoing charges figure ('OCF') 0.62%

Annualised 3-year volatility data as at 31.07.22* - Source: FE Analytics *VAT applied to AMC from inception (02.06.11) until 31.08.21

Investment update - July

Weaker economic data raised expectations of a softening, and potential reversal, in interest rate policy in the US, perhaps as early as next year, driving equity markets sharply higher over the month. The growth and technology-heavy US market was the key beneficiary while emerging markets lagged, pulled down by US dollar strength and weak returns from China. The eurozone continues to face the most acute energy supply risk stemming from the conflict in Ukraine and, notably, the euro dipped below parity against the dollar during July as recession fears heightened. In the UK, the resignation of Boris Johnson has to date caused little discernible effect on markets. The European Central Bank announced its first rate increase (50bps) in 11 years ending the negative rate environment seen since 2014. The US Federal Reserve also announced a further 75bps rise in rates as expected. The strategy remains at the top end of its allowable equity range, as we prefer to remain invested and follow longer-term themes during times of market volatility that may create opportunities. Indeed, the allocation to Asia-Pacific ex Japan was increased during the month. We expect Asia to produce stronger levels of economic activity globally with China in particular expected to pursue more expansive monetary and economic policy. To accommodate this, the weighting to the FTF ClearBridge Global Infrastructure fund was reduced. However, we remain comfortable with the exposure to infrastructure, which continues to offer relatively stable returns and valuable inflation protection.

Discretionary manager

Bordier & Cie (UK) PLC 23 King Street St James's London SW1Y 6QY t: +44 (0)20 7667 6600 w: www.bordieruk.com

Platform Managed Portfolio Service

Our Platform Managed Portfolio Service ('PMPS') has been awarded the maximum Defaqto 5 stars as a solution for advisers to manage client assets on a third-party platform. The service offers five investment growth strategies ranging from Defensive to Adventurous and is available on the following platforms: Abrdn, Advance by Embark, Aviva, Embark, FundsNetwork, Fusion, Hubwise, James Hay, M&G Wealth, Novia, Nucleus, Praemium, Seven Investment Management and Transact.

Investment objective

To preserve capital in real (inflation-adjusted) terms over the medium to longer term. Investors should expect low levels of reward and a low correlation to stock market behaviour, including modest fluctuations in values.

Risk profile

The strategy is managed with a maximum target of 20% equity market exposure and is categorised as a **Bordier Risk Profile 1**.



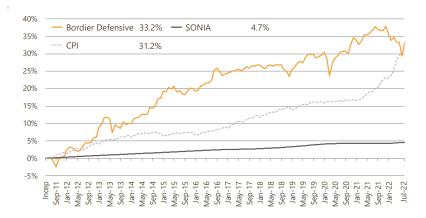
Discrete performance

	YTD	2021	2020	2019	2018	2017
PMPS Defensive (20% eq.)	-3.5%	2.5%	3.9%	4.9%	-2.6%	2.1%
SONIA	0.3%	0.1%	0.2%	0.7%	0.6%	0.3%
CPI	6.4%	5.4%	0.7%	1.3%	2.1%	2.9%

Cumulative performance

	1yr	3yr	5yr	10yr
PMPS Defensive (20% eq.)	-2.7%	2.5%	6.1%	28.6%

Inception performance



Source: FE Analytics as at 31.07.22 Bordier UK figures net of 0.30% AMC. VAT applied to AMC from inception until 31.08.21. Past performance is not a guide to future results. See full risk warning overleaf.



About Bordier UK

Bordier & Cie (UK) PLC ('Bordier UK') is a specialist investment manager that promotes a long-standing culture of consistency and excellence, whether in the performance of our portfolios, the service given by our staff or the quality of our reporting.

Bordier UK focuses on managing the wealth of individuals, families and trustees. We manage portfolios for pensions, trusts, charities, offshore bonds, livery companies, institutions and welfare committees, as well as investments from our own staff. Working alongside professional advisers and managing investment solutions on behalf of their clients is core to the Bordier UK business.

Bordier UK was previously known as Berry Asset Management, one of the country's most widely respected private portfolio management firms. The team that led Berry Asset Management continue to run the business to this day.

Bordier UK is part of the Bordier Group. The Bordier Group is built on solid foundations, with a strong Tier 1 capital ratio of 32.1%. Established in Geneva in 1844, the Bordier Group operates in six countries across three continents, managing assets of circa £13.4bn for approximately 4,200 families (Source: Bordier & Cie as at 30 June 2022).



Contact us

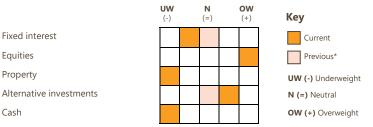
For further information on this strategy or any of our other investment services please contact a member of our sales team:

t: +44 (0)20 7667 6600 **e:** sales@bordieruk.com **w:** www.bordieruk.com

Bordier & Cie (UK) PLC
Specialist Investment Manager
23 King Street | St James's | London SW1Y 6QY

Headline asset allocation

Summary of current Bordier UK Investment Committee positioning

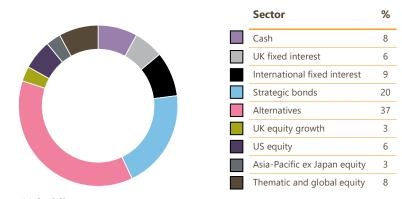


As at 31.07.22 *Positioning prior to last Investment Committee change (December 2021)

Headline positioning

- The strategies remain at the top end of their allowable equity range with good exposure to those parts of the world less likely to be exposed to the economic fall-out from war in Ukraine.
- We have reduced or removed entirely our exposure to Europe and increased our allocations to infrastructure, which not only boasts both defensive and inflation-protection characteristics, but also provides greater exposure to regions outside of Europe.
- In our lower risk strategies, we continue to favour inflation-linked bond funds, actively managed strategic bond funds and 'market neutral' alternative investments, which continue to act as good portfolio stabilisers, diversifiers of risk and sources of return.
- Cash exposure remains low and there continues to be focus on high levels of liquidity in everything that we own.

Model asset allocation



Top 10 holdings

Holding	%	Holding	%
Artemis Target Return Bond	9	TM Tellworth UK Select	7
BlackRock Absolute Return Bond	9	CT Short Dated Corporate Bond	6
Cash (deposit)	8	Janus Henderson Absolute Return	6
Fidelity Strategic Bond	8	TwentyFour Absolute Return Credit	6
Janus Henderson Strategic Bond	7	FTF ClearBridge Global Infrastructure Inc.	5

As at 31.07.22

Risk warning: The value of an investment and any income from it may fall as well as rise, may be affected by exchange rate fluctuations and you may not get back the amount you originally invested. The information in this factsheet does not constitute an offer of, or an invitation to buy or sell any security. Levels and bases of tax can change. The securities detailed in this factsheet may not be suitable for all investors. The model portfolio is applied to client accounts by the platform provider but it may take some time for the client accounts to mirror the model. Please note that the calculated OCF from FE Analytics may vary from that stated by your chosen platform provider. Bordier & Cie (UK) PLC recommends that you seek the advice of your financial adviser.

Issued by Bordier & Cie (UK) PLC, 23 King Street, St James's, London SW1Y 6QY. Authorised and regulated by the Financial Conduct Authority. Incorporated in England No. 1583393, registered office as above.

FACTSHEET/20220921/1.0

