# **Key information**

## Strategy details

2 July 2012 Launch date Minimum initial investment £20,000 Rebalancing strategy (minimum) Quarterly £ GBP Currency Annual management charge 0.75% Annual yield (current) 1.43%

#### **Annualised volatility and OCF**

**Bordier Cautious** 5.89% Ongoing charges figure ('OCF') 0.73%

Annualised 3-year volatility data as at 28.02.22\* - Source: FE Analytics \*VAT applied to AMC from inception (02.07.12) until 31.08.21

#### **Investment update - February**

February was another challenging month for markets. Investor concerns were initially centred on the continued increase in inflation and how this may pressure central banks to raise interest rates. Attention then turned to the escalation in the Ukraine/Russia conflict. The conflict itself, as well as the likely disruption to Russia's commodity exports, pushed the oil price above \$100 a barrel and gas prices up a further 15%. Growth stocks declined, with European equities falling most given the dependence on Russian oil and gas. Closer to home, the Bank of England raised interest rates by 25 basis points with rates expected to end the year above 1.5%. Given April's likely energy hikes, most assume inflation in the UK will rise further. While the uncertainty in terms of inflation and global growth might continue to impact the near-term pricing of risk assets, we believe this commodity-induced inflation Inception performance spike could be relatively short-lived, as it has been in previous energy-linked conflicts. As such, there were no changes to the strategy during the month, which remains at the top of its allowable equity range. We continue to favour full exposure to equities as earnings announcements remain positive, valuations do not look overly demanding and investor appetite is likely to return. Elsewhere in the strategy our bond positioning remains defensive, with limited exposure to interest rate movements, whilst our alternatives funds are targeting uncorrelated returns through market neutral, relative value strategies.

## **Discretionary manager**

Bordier & Cie (UK) PLC 23 King Street St James's London SW1Y 6QY

**t:** +44 (0)20 7667 6600 w: www.bordieruk.com

## **Managed Portfolio Service**

Our Managed Portfolio Service ('MPS') has been awarded the maximum Defaqto 5 stars as a solution for advisers to manage client assets directly with Bordier UK. There are five actively managed investment strategies to choose from, each with its own risk profile and the ability to select an income option to benefit from regular income from the strategy as well as potential long-term capital growth.

#### Investment objective

To assist investors looking to preserve their capital in real (inflation-adjusted) terms over the medium to longer term but who feel comfortable with some moderate fluctuation in values.

#### Risk profile

The strategy is managed with a maximum target of 40% equity market exposure and is categorised as a Bordier Risk Profile 2.

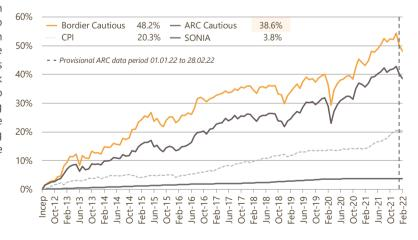


#### Discrete performance

	YTD	2021	2020	2019	2018	2017
MPS Cautious (40% eq.)	-4.1%	6.3%	4.2%	7.5%	-4.6%	3.4%
ARC Cautious PCI (10-50% eq.)	-3.0%	4.1%	4.2%	8.1%	-3.6%	4.5%
СРІ	-0.2%	4.9%	0.7%	1.3%	2.1%	2.9%
SONIA	0.0%	0.1%	0.2%	0.7%	0.6%	0.3%

#### **Cumulative performance**

	1yr	3yr	5yr
MPS Cautious (40% eg.)	3.5%	10.6%	11.7%



Source: FE Analytics as at 28.02.22.
Bordier UK figures net of 0.75% AMC. VAT applied to AMC from inception until 31.08.21.
Highlighted ARC figure is provisional.
Past performance is not a guide to future results. See full risk warnings overleaf.



## **About Bordier UK**

Bordier & Cie (UK) PLC ('Bordier UK') is a specialist investment manager that promotes a long-standing culture of consistency and excellence, whether in the performance of our portfolios, the service given by our staff or the quality of our reporting.

Bordier UK focuses on managing the wealth of individuals, families and trustees. We manage portfolios for pensions, trusts, charities, offshore bonds, livery companies, institutions and welfare committees, as well as investments from our own staff. Working alongside professional advisers and managing investment solutions on behalf of their clients is core to the Bordier UK business.

Bordier UK was previously known as Berry Asset Management, one of the country's most widely respected private portfolio management firms. The team that led Berry Asset Management continue to run the business to this day.

Bordier UK is part of the Bordier Group. The Bordier Group is built on solid foundations, with a strong Tier 1 capital ratio of 31.1%. Established in Geneva in 1844, the Bordier Group operates in six countries across three continents, managing assets of circa £12.4bn for approximately 4,200 families (Source: Bordier & Cie as at 30 June 2021).



## Contact us

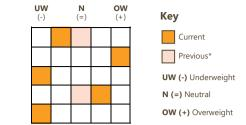
For further information on this strategy or any of our other investment services please contact a member of our sales team:

**t:** +44 (0)20 7667 6600 e: sales@bordieruk.com w: www.bordieruk.com

Bordier & Cie (UK) PLC Specialist Investment Manager 23 King Street | St James's | London SW1Y 6QY

#### **Headline asset allocation**

Summary of current Bordier UK Investment Committee positioning

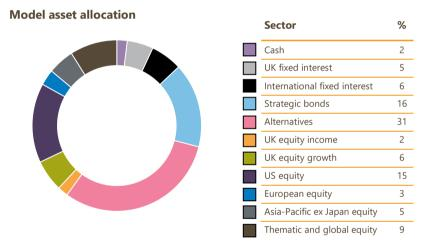


As at 28.02.22 \*Positioning prior to last Investment Committee change (December 2021)

### **Headline** positioning

Property

- Equity exposure remains at the top end of the strategy's allowable equity range with a bias to the US and Asia-Pacific ex. Japan.
- We maintain a blend of both 'growth' and 'value' investment styles with a preference towards flexible all-cap managers that can rotate into mid/ small caps to help enhance longer term growth.
- In our lower risk strategies, we have reduced exposure to corporate bond funds in favour of flexible strategic bond funds, inflation-linked bond funds and 'market neutral' alternative investments, which continue to act as good portfolio stabilisers, diversifiers of risk and sources of return.
- Cash exposure remains low and there continues to be focus on high levels of liquidity in everything that we own.



## Top 10 holdings

Holding	%	Holding	%
Artemis Target Return Bond	8	Premier Miton US Opportunities	6
Janus Henderson Absolute Return	8	BNY Mellon Global Dynamic Bond	5
Man GLG Alpha Select Alternative	8	Fidelity Strategic Bond	5
BlackRock Absolute Return Bond	7	FTF ClearBridge Global Infrastructure Inc.	5
Janus Henderson Strategic Bond	6	Ninety One Global Environment	4

As at 28.02.22

Risk warning: The value of an investment and any income from it may fall as well as rise, may be affected by exchange rate fluctuations and you may not get back the amount you originally invested. The information in this factsheet does not constitute an offer of, or an invitation to buy or sell any security. Levels and bases of tax can change. The securities detailed in this factsheet may not be suitable for all investors. Bordier & Cie (UK) PLC recommends that you seek the advice of your financial adviser.

Issued by Bordier & Cie (UK) PLC, 23 King Street, St James's, London SW1Y 6QY. Authorised and regulated by the Financial Conduct Authority. Incorporated in England No. 1583393, registered office as above. FACTSHEET/20220401/1.0

