Key information

Strategy details

Launch date 1 March 2016 Minimum initial investment (direct) £20,000 Minimum initial investment (platform) £1,000 Rebalancing strategy (minimum) Quarterly £ GBP Currency Annual management charge (direct) 0.75% Annual management charge (platform) 0.30%* Annual yield (current) 1.45% Ongoing charges figure ('OCF') 0.59%

Investment update - November

Concerns over the new Omicron variant led to a sharp reversal in equity markets towards the end of November and developed markets ended the month over 2% down. Investors are now looking to ascertain the efficacy of vaccines against the Omicron variant and the potential requirement for further lockdowns and other restrictions globally. However, there appears to be some optimism in terms of the likely protection offered by existing vaccines and also a belief that key economies will be more resilient to potential lockdowns. Nevertheless, central banks face an even more muddied picture in terms of inflation outlook. Prior to the Omicron variant, the rhetoric from the US Federal Reserve was becoming more hawkish in the face of the Consumer Price Index rising above 6%. It remains to be seen to what extent the potentially damaging economic consequences of the new variant might impact that view. During the month, no changes were made to the strategy at a headline level, which has been maintained at the upper end of the respective Dynamic Planner risk profile. With heightened levels of inflation in many developed economies, investors seeking real returns continue to look to equities. We are, as ever, mindful of the current risks and as such have added further diversification, with the addition of the Artemis Target Return Bond fund, to our alternatives exposure, which continues to provide embedded protection in the shape of lower risk and absolute return focused holdings.

Discretionary manager

Bordier & Cie (UK) PLC 23 King Street St James's London, SW1Y 6QY **t:** +44 (0)20 7667 6600

w: www.bordieruk.com

Risk Targeted Managed Service

Our Risk Targeted ('RT') Managed Service is available directly through our Bordier UK platform or via the Novia, Standard Life and Transact platforms. There are five actively managed investment strategies available, each with different levels of risk and expected return, that are rigorously mapped within a specific Dynamic Planner risk profile tolerance. Each can be held within general investment accounts, ISAs, SIPPs and other wrappers (platform dependent).

Investment objective

To preserve capital in real (inflation-adjusted) terms over the medium to longer term. Investors should expect low levels of reward and a low correlation to stock market behaviour, including modest fluctuations in values.

Risk profile

The strategy is managed in accordance with DP risk profile 3 and is part of their Risk Target Managed ('RTM') offering. The strategy's expected volatility is targeted to stay within the assigned DP risk profile's boundaries.

Discrete performance

	TARG			
9	2018	2017	2016 [*]	
%	-2.6%	2.4%	3.1%	

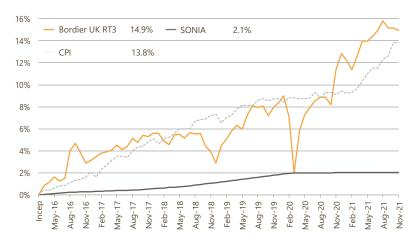
	YTD	2020	2019	2018	2017	2016
Bordier UK RT3	1.9%	4.2%	5.3%	-2.6%	2.4%	3.1%
SONIA	0.0%	0.2%	0.7%	0.6%	0.3%	0.3%
CPI	4.0%	0.7%	1.3%	2.1%	2.9%	2.1%

Cumulative performance

	Tyr	Эуг	Эуг
Bordier UK RT3	3.2%	10.6%	11.7%

*2016 performance from 01.03.16.

Inception performance



Source: FE Analytics as at 30.11.21. Bordier UK figures net of 0.30% AMC. VAT applied to AMC from inception (01.03.16) until 31.08.21. Past performance is not a guide to future results. See full risk warning overleaf.

^{*}Not including platform fees



About Bordier UK

Bordier & Cie (UK) PLC ('Bordier UK') is a specialist investment manager that promotes a long-standing culture of consistency and excellence, whether in the performance of our portfolios, the service given by our staff or the quality of our reporting.

Bordier UK focuses on managing the wealth of individuals, families and trustees. We manage portfolios for pensions, trusts, charities, offshore bonds, livery companies, institutions and welfare committees, as well as investments from our own staff. Working alongside professional advisers and managing investment solutions on behalf of their clients is core to the Bordier UK business.

Bordier UK was previously known as Berry Asset Management, one of the country's most widely respected private portfolio management firms. The team that led Berry Asset Management continue to run the business to this day.

Bordier UK is part of the Bordier Group. The Bordier Group is built on solid foundations, with a strong Tier 1 capital ratio of 31.1%. Established in Geneva in 1844, the Bordier Group operates in six countries across three continents, managing assets of circa £12.4bn for approximately 4,200 families (Source: Bordier & Cie as at 30 June 2021).





Contact us

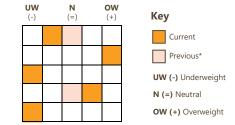
For further information on this strategy or any of our other investment services please contact a member of our sales team:

t: +44 (0)20 7667 6600 e: sales@bordieruk.com w: www.bordieruk.com

Bordier & Cie (UK) PLC Specialist Investment Manager 23 King Street | St James's | London SW1Y 6QY

Headline asset allocation

Summary of current Bordier UK Investment Committee positioning

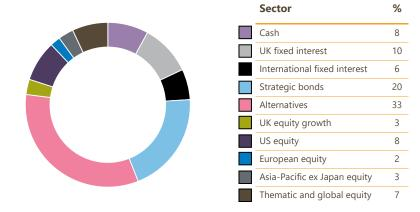


As at 30.11.21 *Positioning prior to last Investment Committee change (October 2021)

Headline positioning

- The strategy remains at the upper end of the corresponding Dynamic Planner risk profile with a bias in equity exposure to the US and Asia-Pacific ex. Japan.
- We maintain a blend of both 'growth' and 'value' investment styles with a preference towards flexible all-cap managers that can rotate into mid/ small caps to help enhance longer term growth.
- In our lower risk strategies, we have reduced exposure to corporate bond funds in favour of flexible strategic bond funds, inflation-linked bond funds and 'market neutral' alternative investments, which continue to act as good portfolio stabilisers, diversifiers of risk and sources of return.
- Cash exposure remains low and there continues to be focus on high levels of liquidity in everything that we own.

Model asset allocation



Top 10 holdings

Holding	%	Holding	%
BlackRock Absolute Return Bond	9	TwentyFour Absolute Return Credit	8
Artemis Target Return Bond	8	Janus Henderson Strategic Bond	7
Cash (deposit)	8	BNY Mellon Global Dynamic Bond	5
Fidelity Strategic Bond	8	M&G UK Inflation Linked Corporate Bond	5
Janus Henderson Absolute Return	8	Threadneedle Short Dated Corporate Bond	5

As at 30.11.21

Risk warning: The value of an investment and any income from it may fall as well as rise, may be affected by exchange rate fluctuations and you may not get back the amount you originally invested. The information in this factsheet does not constitute an offer of, or an invitation to buy or sell any security. Levels and bases of tax can change. The securities detailed in this factsheet may not be suitable for all investors. The model portfolio is applied to client accounts by the platform provider but it may take some time for the client accounts to mirror the model. Please note that the calculated OCF from FE Analytics may vary from that stated by your chosen platform provider. Bordier & Cie (UK) PLC recommends that you seek the advice of your financial adviser.

Issued by Bordier & Cie (UK) PLC, 23 King Street, St James's, London SW1Y 6QY. Authorised and regulated by the Financial Conduct Authority. Incorporated in FACTSHEET/20211230/1.0 England No. 1583393, registered office as above

