Managed Portfolio Service Adventurous Strategy

August 2021

Key information

Strategy details

| Launch date | 2 July 2012 |
|--------------------------------|--------------------|
| Minimum initial investment | £20,000 |
| Rebalancing strategy (minimum) | Quarterly |
| Currency | £ GBP |
| Annual management charge | $0.75\% + VAT^{*}$ |
| Annual yield (current) | 0.76% |
| | |

Annualised volatility and OCF

| Bordier Adventurous | 14.41% |
|--------------------------------|--------|
| Ongoing charges figure ('OCF') | 0.86% |

Annualised 3-year volatility data as at 31.08.21 - Source: FE Analytics *No VAT will be applied to AMC from 01.09.21

Investment update - August

Global equities rose by 2.5% in August as markets continue to perform strongly, whilst volatility remained perhaps surprisingly low. Sentiment among equity investors was buoyed by US Federal Reserve Chair Jerome Powell's comments playing down the prospect of earlier than expected interest rate increases or an acceleration in the anticipated schedule of asset purchase tapering. Strong earnings announcements have driven US indices to new all-time highs, whilst those announced in Europe have also been encouraging. Investor interest in the UK market was centred on the smaller cap end of the market, where several M&A bids have been announced recently. Emerging market equities initially declined but ended the month in positive territory. Government bond yields rose globally as headline inflation rates increased, bringing the potential prospect of tighter monetary policy. However, central bank rhetoric continues to emphasise that inflation is expected to moderate into next year and that policy should remain supportive for risk assets. As such, no changes were made to the strategy during the month, with equity exposure maintained at the top end of the allowable equity range. This decision is proving beneficial as markets respond to positive economic and corporate data. Our fixed income exposure remains well diversified whilst our Investment Committee believe that our alternative investments that are deploying 'market neutral' strategies could provide a valuable tool against the possibility of some elevated market volatility.

Discretionary manager

Bordier & Cie (UK) PLC 23 King Street St James's London SW1Y 6QY t: +44 (0)20 7667 6600 w: www.bordieruk.com

Managed Portfolio Service

Our Managed Portfolio Service ('MPS') has been awarded the maximum Defaqto 5 stars as a solution for advisers to manage client assets directly with Bordier UK. There are five actively managed investment strategies to choose from, each with its own risk profile and the ability to select an income option to benefit from a regular income from the strategy as well as potential long-term capital growth.

bordier

Investment objective

To build capital in real (inflation-adjusted) terms over the medium to longer term. Investors should expect a high correlation to stock market behaviour and rewards, and be entirely comfortable with substantial volatility and very limited protection in times of market weakness.

Risk profile

The strategy is managed with a maximum target of 100% equity market exposure and is categorised as a Bordier Risk Profile 5.



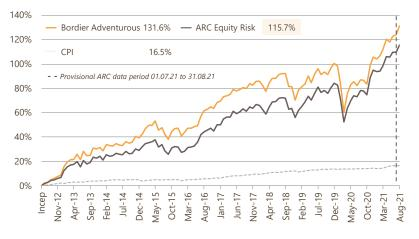
Discrete performance

| | YTD | 2020 | 2019 | 2018 | 2017 | 2016 |
|--------------------------------|-------|------|-------|-------|-------|-------|
| MPS Adventurous (98% eq.) | 12.6% | 2.6% | 17.5% | -8.3% | 10.3% | 14.3% |
| ARC Eq. Risk PCI (70-110% eq.) | 10.6% | 5.8% | 18.0% | -6.5% | 11.4% | 13.7% |
| CPI | 1.9% | 0.7% | 1.3% | 2.1% | 2.9% | 1.6% |

Cumulative performance

| | 1yr | 3yr | 5yr |
|---------------------------|-------|-------|-------|
| MPS Adventurous (98% eq.) | 23.8% | 20.5% | 43.3% |

Inception performance



Source: FE Analytics as at 31.08.21. Inception from 02.07.12. Bordier UK figures net of 0.75% AMC + VAT. Please note that no VAT will be applied to the AMC from 01.09.21. Highlighted ARC figure is provisional. Past performance is not a guide to future results. See full risk warnings overleaf.

Bordier & Cie (UK) PLC | Specialist Investment Manager

23 King Street | St James's | London SW1Y 6QY | t +44 (0)20 7667 6600 | f +44 (0)20 7930 2911 | bordieruk.com Authorised and regulated by the Financial Conduct Authority (FRN. 114324). Incorporated in England No.1583393. Registered Office as above.



About Bordier UK

Bordier & Cie (UK) PLC ('Bordier UK') is a specialist investment manager that promotes a long-standing culture of consistency and excellence, whether in the performance of our portfolios, the service given by our staff or the quality of our reporting.

Bordier UK focuses on managing the wealth of individuals, families and trustees. We manage portfolios for pensions, trusts, charities, offshore bonds, livery companies, institutions and welfare committees, as well as investments from our own staff. Working alongside professional advisers and managing investment solutions on behalf of their clients is core to the Bordier UK business.

Bordier UK was previously known as Berry Asset Management, one of the country's most widely respected private portfolio management firms. The team that led Berry Asset Management continue to run the business to this day.

Bordier UK is part of the Bordier Group. The Bordier Group is built on solid foundations, with a strong Tier 1 capital ratio of 34.7%. Established in Geneva in 1844, the Bordier Group operates in six countries across three continents, managing assets of circa £11.8bn for approximately 4,200 families (Source: Bordier & Cie as at 31 December 2020).



Contact us

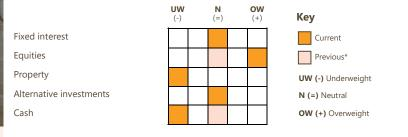
For further information on this strategy or any of our other investment services please contact a member of our sales team:

t: +44 (0)20 7667 6600 **e:** sales@bordieruk.com **w:** www.bordieruk.com

Bordier & Cie (UK) PLC Specialist Investment Manager 23 King Street | St James's | London SW1Y 6QY

Headline asset allocation

Summary of current Bordier UK Investment Committee positioning

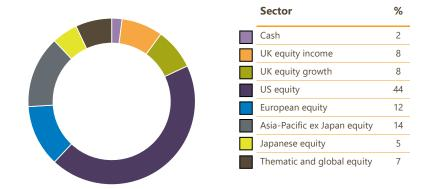


As at 31.08.21 *Positioning prior to last Investment Committee change (December 2020)

Headline positioning

- The strategy's equity positioning remains at the top end of the allowable equity range with a bias to the US and Asia-Pacific ex. Japan.
- We maintain a diversified approach to our fixed income exposure, with increased allocations to corporate and inflation-linked bonds as well as to strategic bond managers.
- Cash levels remain reduced following our allocation to the thematic and global sector in December last year.
- There remains a focus on high levels of liquidity in everything we own.
- Market neutral alternative investments continue to act as stabilisers.

Model asset allocation



Top 10 holdings

| Holding | % | Holding | % |
|--------------------------------|---|-------------------------------------|---|
| Arbrook American Equities | 8 | M&G North American Dividend | 6 |
| Fidelity American Growth | merican Growth 8 Invesco Responsible Japan Eq. Valu | | 5 |
| Findlay Park American | 8 | Baring ASEAN Frontiers | 4 |
| Premier Miton US Opportunities | 8 | TM Crux European Special Situations | 4 |
| Prusik Asia | 7 | JO Hambro UK Growth | 4 |

As at 31.08.21

Risk warning: The value of an investment and any income from it may fall as well as rise, may be affected by exchange rate fluctuations and you may not get back the amount you originally invested. The information in this factsheet does not constitute an offer of, or an invitation to buy or sell any security. Levels and bases of tax can change. The securities detailed in this factsheet may not be suitable for all investors. The model portfolio is applied to client accounts by the platform provider but it may take some time for the client accounts to mirror the model. Bordier & Cie (UK) PLC recommends that you seek the advice of your financial adviser.

Issued by Bordier & Cie (UK) PLC, 23 King Street, St James's, London SW1Y 6QY. Authorised and regulated by the Financial Conduct Authority. Incorporated in England No. 1583393, registered office as above.

FACTSHEET/20210920/1.0

