Key information

Strategy details

Launch date	1 March 2016
Minimum initial investment (direct)	£20,000
Minimum initial investment (platform)	£1,000
Rebalancing strategy (minimum)	Quarterly
Currency	£ GBP
Annual management charge (direct)	0.75% + VAT
Annual management charge (platform)	0.30% + VAT *
Annual yield (current)	1.66%
Ongoing charges figure ('OCF')	0.67%

^{*}Not including platform fees

Investment update - May

Equities made further progress in May; corporate earnings announcements, both in the US and elsewhere, have generally surpassed expectations so far this year and economic activity is picking up strongly in many regions. Key indicators such as Purchasing Managers' Indices are rising quicker than expected, while vaccine rollout programs continue to progress well and data around their efficacy remains encouraging. The outlook for inflation continues to be a key influence on markets. Headline inflation in the US again rose more than expected, however the rhetoric from the US Federal Reserve, which has talked down the prospect of changing rate policy, remains unchanged. The opening up of the economy in the UK is also leading to quite a dramatic recovery in retail sales, which is in turn driving pockets of price inflation in the short term. No changes were made to the strategy in May as our Investment Committee continues to believe that equity markets are well supported by the prospect of a broad global economic recovery and continued stimulus from governments and central banks. Company earnings announcements in key regions also look broadly encouraging and, as a result, each strategy remains at the upper end of their corresponding Dynamic Planner risk profile. Given the unclear outlook for inflation, our fixed interest exposure remains diversified, with allocations to corporate and inflation-linked bonds in addition to strategic managers who can pivot quickly to minimise risks or take advantage of mispriced opportunities.

Discretionary manager

Bordier & Cie (UK) PLC 23 King Street St James's London, SW1Y 6QY

t: +44 (0)20 7667 6600 **w:** www.bordieruk.com

Risk Targeted Managed Service

Our Risk Targeted ('RT') Managed Service is available directly through our Bordier UK platform or via the Novia, Standard Life and Transact platforms. There are five actively managed investment strategies available, each with different levels of risk and expected return, that are rigorously mapped within a specific Dynamic Planner risk profile tolerance. Each can be held within general investment accounts, ISAs, SIPPs and other wrappers (platform dependent).

Investment objective

To assist investors looking to preserve their capital in real (inflation-adjusted) terms over the medium to longer term but who feel comfortable with some moderate fluctuation in values.

Risk profile

The strategy is managed in accordance with DP risk profile 4 and is part of their Risk Target Managed ('RTM') offering. The strategy's expected volatility is targeted to stay within the assigned DP risk profile's boundaries.

Discrete performance

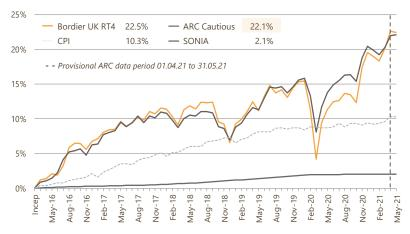
	YTD	2020	2019	2018	2017	2016 [*]
Bordier UK RT4	2.4%	3.7%	8.2%	-4.5%	4.5%	6.8%
ARC Cautious PCI	1.4%	4.2%	8.1%	-3.6%	4.5%	6.2%
SONIA	0.0%	0.2%	0.7%	0.6%	0.3%	0.3%
CPI	0.8%	0.7%	1.3%	2.1%	2.9%	2.1%

Cumulative performance

	1yr	3yr	5yr
Bordier UK RT4	9.9%	9.5%	20.0%

Source: FE Analytics as at 31.05.21. *2016 performance from 01.03.16 Bordier UK figures net of 0.30% AMC + VAT. Highlighted ARC figures are provisional.

Inception performance



Source: He Analytics as at 31.05.21.
Inception from 01.03.16. Bordier UK figures net of 0.30% AMC + VAT. Highlighted ARC figures are provisional.

Past performance is not a guide to future results. See full risk warning overleaf.



About Bordier UK

Bordier & Cie (UK) PLC ('Bordier UK') is a specialist investment manager that promotes a long-standing culture of consistency and excellence, whether in the performance of our portfolios, the service given by our staff or the quality of our reporting.

Bordier UK focuses on managing the wealth of individuals, families and trustees. We manage portfolios for pensions, trusts, charities, offshore bonds, livery companies, institutions and welfare committees, as well as investments from our own staff. Working alongside professional advisers and managing investment solutions on behalf of their clients is core to the Bordier UK business.

Bordier UK was previously known as Berry Asset Management, one of the country's most widely respected private portfolio management firms. The team that led Berry Asset Management continue to run the business to this day.

Bordier UK is part of the Bordier Group. The Bordier Group is built on solid foundations, with a strong Tier 1 capital ratio of 34.7%. Established in Geneva in 1844, the Bordier Group operates in six countries across three continents, managing assets of circa £11.8bn for approximately 4,000 families (Source: Bordier & Cie as at 31 December 2020).



Contact us

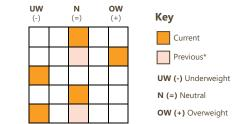
For further information on this strategy or any of our other investment services please contact a member of our sales team:

t: +44 (0)20 7667 6600 e: sales@bordieruk.com w: www.bordieruk.com

Bordier & Cie (UK) PLC Specialist Investment Manager 23 King Street | St James's | London SW1Y 6QY

Headline asset allocation

Summary of current Bordier UK Investment Committee positioning

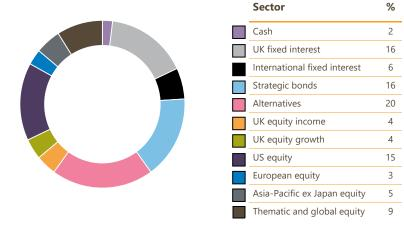


As at 31.05.21 *Positioning prior to last Investment Committee meeting

Headline positioning

- The strategy remains at the upper end of the corresponding Dynamic Planner risk profile with a bias in equity exposure to the US and Asia-Pacific ex. Japan.
- We maintain a diversified approach to our fixed income exposure, with increased allocations to corporate and inflation-linked bonds as well as to strategic bond managers.
- Cash levels remain reduced following our allocation to the thematic and global sector in December last year.
- There remains a focus on high levels of liquidity in everything we own.
- Market neutral alternative investments continue to act as stabilisers.

Model asset allocation



Top 10 holdings

Holding	%	Holding	%
BlackRock Absolute Return Bond	10	BNY Mellon Global Dynamic Bond	5
Janus Henderson UK Absolute Return	10	Fidelity Strategic Bond	5
Janus Henderson Strategic Bond	6	Legg Mason IF ClearBridge Global Infra. Inc	5
Premier Miton US Opportunities	6	M&G North American Dividend	5
Vanguard UK Government Bond Index	6	TwentyFour Corporate Bond	5

As at 31.05.21

Risk warning: The value of an investment and any income from it may fall as well as rise, may be affected by exchange rate fluctuations and you may not get back the amount you originally invested. The information in this factsheet does not constitute an offer of, or an invitation to buy or sell any security. Levels and bases of tax can change. The securities detailed in this factsheet may not be suitable for all investors. The model portfolio is applied to client accounts by the platform provider but it may take some time for the client accounts to mirror the model. Bordier & Cie (UK) PLC recommends that you seek the advice of your financial adviser.

Issued by Bordier & Cie (UK) PLC, 23 King Street, St James's, London SW1Y 6QY. Authorised and regulated by the Financial Conduct Authority. Incorporated in England No. 1583393, registered office as above.

FACTSHEET/20210616/1.0

