# **Key information**

# Strategy details

3,	
Launch date	1 March 2016
Minimum initial investment (direct)	£20,000
Minimum initial investment (platform)	£1,000
Rebalancing strategy (minimum)	Quarterly
Currency	£ GBP
Annual management charge (direct)	0.75% + VAT
Annual management charge (platform)	0.30% + VAT
Annual yield (current)	1.60%
Ongoing charges figure ('OCF')	0.64%

<sup>\*</sup> Not including platform fees

#### **Investment update - August**

Investor sentiment improved during August on the back of a better than expected second-quarter earnings season and with the hope of a Covid-19 vaccine around the corner. Markets continue to be buoyed by the unprecedented levels of stimulus from governments and central banks, which show no signs of abating. Meanwhile, interest rates seem set to remain lower for longer, providing markets with a supportive backdrop for the foreseeable future. The availability of cheap money has also resulted in the 'TINA' ('there is no alternative') effect, further increasing momentum in equity markets. However, there are potential headwinds in the shape of further virus outbreaks, trade concerns and the impending US election and Brexit transition deadline. There were no changes made to the strategy in August, with the strategy's risk position remaining around neutral relative to Dynamic Planner's risk boundaries. This reflects our Investment Committee's view that markets are finely balanced. We remain comfortable having circa three quarters of our equity exposure in overseas markets and believe that the regions we have recently redistributed equity risk to, the US and Asia, are more likely to offer superior economic growth prospects relative to the UK and also host a far wider range of market leading companies in key sectors such as technology and healthcare. Our Investment Committee continue to monitor events closely and are willing to adjust the strategy's positioning if an appropriate opportunity presents itself.

### **Discretionary manager**

Bordier & Cie (UK) PLC 23 King Street St James's London, SW1Y 6QY t: +44 (0)20 7667 6600 w: www.bordieruk.com

# **Risk Targeted Managed Service**

Our Risk Targeted ('RT') Managed Service is available directly through our Bordier UK platform or via the Novia, Standard Life and Transact platforms. There are five actively managed investment strategies available, each with different levels of risk and expected return, that are rigorously mapped within a specific Dynamic Planner risk profile tolerance. Each can be held within general investment accounts, ISAs, SIPPs and other wrappers (platform dependent).

#### Investment objective

The objective is to assist investors looking to preserve their capital in real (inflation-adjusted) terms over the medium to longer term but who feel comfortable with some moderate fluctuation in values.

## Risk profile

The strategy is managed in accordance with DP risk profile 4 and is part of their Risk Target Managed ('RTM') offering. The strategy's expected volatility is targeted to stay within the assigned DP risk profile's boundaries.

# Discrete performance

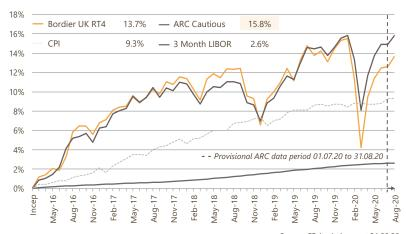
	YTD	2019	2018	2017	2016*
Bordier UK RT4	-1.5%	8.2%	-4.5%	4.5%	6.8%
ARC Cautious PCI	0.2%	8.1%	-3.6%	4.5%	6.2%
3 Month LIBOR	0.3%	0.8%	0.7%	0.4%	0.4%
СРІ	0.6%	1.3%	2.1%	2.9%	2.1%

#### **Cumulative performance**

	1yr	3yr	5yr
Bordier UK RT4	-0.1%	3.1%	-

Source: FE Analytics as at 31.08.20. \*2016 performance from 01.03.16. Bordier UK figures net of 0.30% AMC + VAT. Highlighted ARC figures are provisional.

### **Inception performance**



Source: FE Analytics as at 31.08.20.
Inception from 01.03.16. Bordier UK figures net of 0.30% AMC + VAT. Highlighted ARC figures are provisional.
Past performance is not a quide to future results. See full risk warning overleaf.



# About Bordier UK

Bordier & Cie (UK) PLC ('Bordier UK') is a specialist investment manager that promotes a long-standing culture of consistency and excellence, whether in the performance of our portfolios, the service given by our staff or the quality of our reporting.

Bordier UK focuses on managing the wealth of individuals, families and trustees. We manage portfolios for pensions, trusts, charities, offshore bonds, livery companies, institutions and welfare committees, as well as investments from our own staff. Working alongside professional advisers and managing investment solutions on behalf of their clients is core to the Bordier UK business.

Bordier UK was previously known as Berry Asset Management, one of the country's most widely respected private portfolio management firms. The team that led Berry Asset Management continue to run the business to this day.

Bordier UK is part of the Bordier Group. The Bordier Group is built on solid foundations, with a strong Tier 1 capital ratio of 35.5%. Established in Geneva in 1844, the Bordier Group operates in six countries across three continents, managing assets of circa £11.7bn for approximately 4,000 families (Source: Bordier & Cie as at 30 June 2020).

#### Contact us



**David Muncaster** Director of Sales and Marketing david.muncaster@bordieruk.com

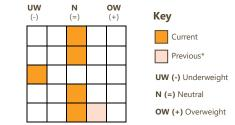
For further information on this strategy or any of our other investment services please contact David Muncaster or a member of our sales team at sales@bordieruk.com.

Bordier & Cie (UK) PLC Specialist Investment Manager

23 King Street | St James's | London SW1Y 6QY t: +44 (0)20 7667 6600

#### Headline asset allocation

Summary of current Bordier UK Investment Committee positioning

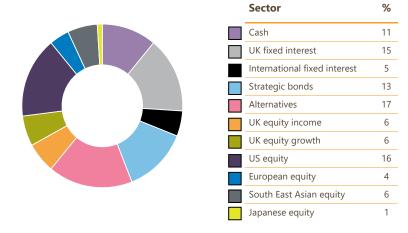


As at 31.08.20 \*Positioning prior to last Investment Committee meeting

## **Headline** positioning

- Equity exposure remains neutral, with around three quarters of our stockmarket exposure now outside of the UK.
- We maintain our increased corporate fixed income exposure, specifically targeting the higher quality investment grade space.
- Cash levels remain at neutral
- There remains a focus on high levels of liquidity in everything we own.
- Market neutral alternative investments continue to act as stabilisers. We were right to sell our structured investment funds last Autumn.

#### **Model asset allocation**



#### Top 10 holdings

Holding	%	Holding	%
Cash (deposit)	11	Janus Henderson Strategic Bond	5
Janus Henderson UK Absolute Return	7	TwentyFour Corporate Bond	5
LF Miton US Opportunities	7	Vanguard UK Government Bond Index	5
Artemis US Absolute Return	6	BlackRock Absolute Return Bond	4
M&G North American Dividend	6	Fidelity Strategic Bond	4

As at 31.08.20

Risk warning: The value of an investment and any income from it may fall as well as rise, may be affected by exchange rate fluctuations and you may not get back the amount you originally invested. The information in this factsheet does not constitute an offer of, or an invitation to buy or sell any security. Levels and bases of tax can change. The securities detailed in this factsheet may not be suitable for all investors. The model portfolio is applied to client accounts by the platform provider but it may take some time for the client accounts to mirror the model. Bordier & Cie (UK) PLC recommends that you seek the advice of your financial adviser.

Issued by Bordier & Cie (UK) PLC, 23 King Street, St James's, London SW1Y 6QY. Authorised and regulated by the Financial Conduct Authority. Incorporated in England No. 1583393, registered office as above.

EXT/FACTSHEET/200907/1.1/AIH



