Managed Portfolio Service Defensive Strategy

April 2020

Key information

Benchmarks

3 Month LIBOR and CPI

Strategy details

Launch date	2 July 2012
Minimum initial investment	£20,000
Rebalancing strategy (minimum)	Quarterly
Currency	£ GBP
Annual management charge	0.75% + VAT
Annual yield (current)	1.39%

Annualised volatility and OCF

Bordier Defensive	3.52%
Ongoing charges figure ('OCF')	0.53%
Annualised 3-year volatility data as at 30/04/20 -	- Source: FE Analytics

Investment update - April

Investor optimism over the ability of world leaders to successfully navigate a path out of lockdown brought some relief to markets in April, rebounding from the lows seen in March. US stockmarkets rallied, with the S&P 500 Index rising nearly 13% in local terms; its strongest monthly return since 1987. Closer to home, European markets also rebounded, albeit not as strongly, with the FTSE 100 Index rising almost 4% in the month. Whilst positive news, the UK index is still down nearly 21% year to date and continues to lag other indices partly due to its exposure to oil and energy-related companies, which have been hardest hit. Although central bank and government policy responses have been supportive of an economic recovery, it is widely assumed that economic data will worsen before it improves, with experts having already slashed GDP forecasts for most developed nations. As such, our Investment Committee felt it was prudent to maintain our current positioning across the strategies, with equity exposure remaining around neutral given our recent decisions to raise more liquidity. Our Investment Committee continue to consider an increased commitment to Asia ex. Japan as well as reassessing our fixed interest exposure to see whether there is an opportunity to make our positions work harder for the strategies.

Discretionary manager

Bordier & Cie (UK) PLC 23 King Street St James's London SW1Y 6QY **t:** +44 (0)20 7667 6600 w: www.bordieruk.com

Managed Portfolio Service

Our Managed Portfolio Service ('MPS') has been awarded the maximum Defaqto 5 stars as a solution for advisers to manage client assets directly with Bordier UK. There are five actively managed investment strategies to choose from, each with its own risk profile and the ability to select an income option to benefit from regular income from the strategy as well as potential long-term capital growth.

bordier

Investment objective

The objective is to preserve capital in real (inflation-adjusted) terms over the medium to longer term. Investors should expect low levels of reward and a low correlation to stockmarket behaviour, including modest fluctuations in values.

Risk profile

The strategy is managed with a maximum target of 20% equity market exposure and is categorised as a Bordier Risk Profile 1.



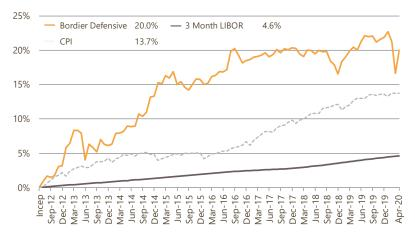
Discrete performance

	YTD	2019	2018	2017	2016	2015
MPS Defensive	-1.5%	4.6%	-3.1%	1.6%	2.4%	2.1%
3 Month LIBOR	0.2%	0.8%	0.7%	0.4%	0.5%	0.6%
CPI	0.1%	1.3%	2.1%	2.9%	1.6%	0.2%

Cumulative performance

	1yr	3yr	5yr	
MPS Defensive	-0.4%	0.6%	3.5%	
	Source: FE A Bordier UK figu	ce: FE Analytics as at 30/04/20. UK figures net of 0.75% + VAT.		

Inception performance



Bordier & Cie (UK) PLC | Specialist Investment Manager

23 King Street | St James's | London SW1Y 6QY | t +44 (0)20 7667 6600 | f +44 (0)20 7930 2911 | bordieruk.com Authorised and regulated by the Financial Conduct Authority (FRN. 114324). Incorporated in England No.1583393. Registered Office as above.

Source: FE Analytics as at 30/04/20. Inception from 02/07/12. Bordier UK figures net of 0.75% + VAT. Past performance is not a guide to future results. See full risk warnings overleaf.



About Bordier UK

Bordier & Cie (UK) PLC ('Bordier UK') is a specialist investment manager that promotes a long-standing culture of consistency and excellence, whether in the performance of our portfolios, the service given by our staff or the quality of our reporting.

Bordier UK focuses on managing the wealth of individuals, families and trustees. We manage portfolios for pensions, trusts, charities, offshore bonds, livery companies, institutions and welfare committees, as well as investments from our own staff. Working alongside professional advisers and managing investment solutions on behalf of their clients is core to the Bordier UK business.

Bordier UK was previously known as Berry Asset Management, one of the country's most widely respected private portfolio management firms. The team that led Berry Asset Management continue to run the business to this day.

Bordier UK is part of the Bordier Group. The Bordier Group is built on solid foundations, with a strong Tier 1 capital ratio of 29.5%. Established in Geneva in 1844, the Bordier Group operates in six countries across three continents, managing assets of circa £10.7bn for approximately 4,000 families (Source: Bordier & Cie as at 31 December 2019).

Contact us



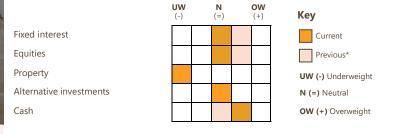
David Muncaster Director of Sales and Marketing david.muncaster@bordieruk.com

For further information on this strategy or any of our other investment services please contact David Muncaster or a member of our sales team at sales@bordieruk.com.

Bordier & Cie (UK) PLC Specialist Investment Manager 23 King Street | St James's | London SW1Y 6QY t: +44 (0)20 7667 6600

Headline asset allocation

Summary of current Bordier UK Investment Committee positioning

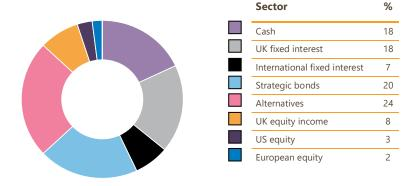


As at 30/04/20 *Positioning prior to last Investment Committee meeting

Headline positioning

- Equity exposures are now around neutral again from a combination of market moves and our recent decisions to raise more liquidity.
- \sim Corporate fixed interest exposure has been reduced, as has the exposure to Japan.
- There remains a focus on high levels of liquidity in everything we own.
- Market neutral alternative investments are doing the job we have asked of them and acted as stabilisers. We were right to sell our structured investment funds last Autumn.

Model asset allocation



Top 10 holdings

Holding	%	Holding	%
Cash (deposit)	18	Vanguard UK Government Bond Index	7
Fidelity Strategic Bond	8	BlackRock Absolute Return Bond	6
Janus Henderson Strategic Bond	7	Threadneedle Short Dated Corporate Bond	6
Janus Henderson UK Absolute Return	7	BNY Mellon Global Dynamic Bond	5
Man GLG Alpha Select Alternative	7	M&G UK Inflation Linked Corporate Bond	5

As at 30/04/20

Risk warning: The value of an investment and any income from it may fall as well as rise, may be affected by exchange rate fluctuations and you may not get back the amount you originally invested. The information in this factsheet does not constitute an offer of, or an invitation to buy or sell any security. Levels and bases of tax can change. The securities detailed in this factsheet may not be suitable for all investors. The model portfolio is applied to client accounts by the platform provider but it may take some time for the client accounts to mirror the model. Bordier & Cie (UK) PLC recommends that you seek the advice of your financial adviser.

Issued by Bordier & Cie (UK) PLC, 23 King Street, St James's, London SW1Y 6QY. Authorised and regulated by the Financial Conduct Authority. Incorporated in England No. 1583393, registered office as above.

EXT/FACTSHEET/200520/1.1/AIH

