# **Key information**

# **Benchmark**

ARC Sterling Steady Growth PCI

# Strategy details

Launch date	1 March 2016
Minimum initial investment (direct)	£20,000
Minimum initial investment (platform)	£1,000
Rebalancing strategy (minimum)	Quarterly
Currency	£ GBP
Annual management charge (direct)	0.75% + VAT
Annual management charge (platform)	0.30% + VAT *
Annual yield (current)	2.18%
Ongoing charges figure ('OCF')	0.79%

#### \* Not including platform fees

# **Investment update - December**

Markets in December continued to rally after the partial removal of two important issues; the UK's political uncertainty and Brexit (thanks to a convincing Conservative win), and the de-escalation of the US/China trade war. Although there are still many hurdles to overcome in the UK/EU negotiation process, a clearer path should allow a re-boot of business investment and spending, allowing disenchanted investors to return and potentially unlocking economic growth further down the line. Low inflation and the stable interest rate environment in general may also provide a more favourable backdrop for investment in risk assets. As such, our Investment Committee decided to slightly increase our risk position within the respective Dynamic Planner volatility boundaries by adding 5% to UK equities, taking the RT6 strategy's headline equity target to 80%. The Montanaro UK Income fund has been added to the strategy to provide exposure to quality companies in the UK small and mid-cap sectors whilst also having an equity income focus, which should provide additional return support. To enable the purchase of the fund, there has been a reduction in cash levels and there remains the possibility of adding further exposure to equities in the new year if the improved backdrop remains. Although there may be low rates of economic growth forecast for 2020, which may in turn lead to lower nominal returns, we are happy to report strong returns for 2019 with the RT6 strategy returning 14.7%.

# **Discretionary manager**

Bordier & Cie (UK) PLC 23 King Street St James's London SW1Y 6QY

**t:** +44 (0)20 7667 6600 **w:** www.bordieruk.com

# **Risk Targeted Managed Service**

Our Risk Targeted ('RT') Managed Service is available directly through our Bordier UK platform or via the Novia or Transact platforms. The offering provides access to our discretionary management service at a much lower entry level than would normally be available and offers cost-effective portfolio management. The portfolios:

- Offer five investment strategies with different levels of risk and expected return
- Are rigorously mapped within a specific Dynamic Planner ('DP') risk profile tolerance.
- Can be held within general investment accounts, ISAs, SIPPs and other wrappers (platform dependent).


# **Investment objective**

The objective is to build capital in real (inflation-adjusted) terms over the medium to longer term. Investors should expect a high correlation to stock market behaviour and rewards, including significant fluctuations in value, with only moderate protection in times of market weakness.

# Risk category

The strategy is managed in accordance with DP risk profiles and is part of their Risk Target Managed ('RTM') offering. The strategy's expected volatility is targeted to stay within the assigned DP risk profile's boundaries.

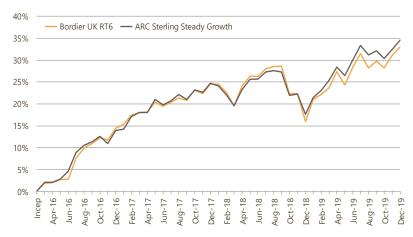
# **Model performance**



	1mth	3mth	6mth	YTD	1yr	3yr	Start*
Bordier UK RT6	1.5%	2.6%	3.6%	14.7%	14.7%	16.3%	33.1%
ARC Steady Growth	1.7%	1.9%	3.5%	14.4%	14.4%	18.1%	34.6%

Data as at 31/12/19 (\*Inception from 01/03/16 to 31/12/19) - Figures net of 0.30% + VAT

### **Inception performance**



Past performance is not a guide to future results. Inception date from 01/03/16. Source: FE Analytics (See risk warning overleaf)



# About Bordier UK

Bordier & Cie (UK) PLC ('Bordier UK') is a specialist investment manager that promotes a long-standing culture of consistency and excellence, whether in the performance of our portfolios, the service given by our staff or the quality of our reporting.

Bordier UK focuses on managing the wealth of individuals, families and trustees. We manage portfolios for pensions, trusts, charities, offshore bonds, livery companies, institutions and welfare committees, as well as investments from our own staff. Working alongside professional advisers and managing investment solutions on behalf of their clients is core to the Bordier UK business.

Bordier UK was previously known as Berry Asset Management, one of the country's most widely respected private portfolio management firms. The team that led Berry Asset Management continue to run Top 10 holdings the business to this day.

Bordier UK is part of the Bordier Group. The Bordier Group is built on solid foundations, with a strong Tier 1 capital ratio of 28%. Established in Geneva in 1844, the Bordier Group operates in six countries across three continents, managing assets of circa £10.6bn for approximately 4,000 families (Source: Bordier & Cie as at 30 June 2019).

#### Contact us



**David Muncaster** Director of Sales and Marketing david.muncaster@bordieruk.com

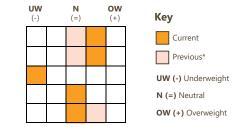
For further information on this strategy or any of our other investment services please contact David Muncaster or a member of our sales team at sales@bordieruk.com.

Bordier & Cie (UK) PLC Specialist Investment Manager

23 King Street | St James's | London SW1Y 6QY | t: +44 (0)20 7667 6600 |

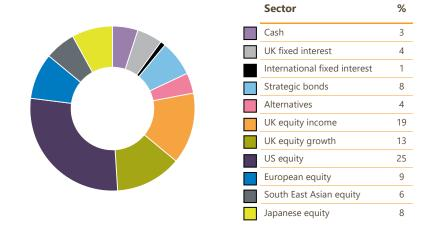
#### **Headline asset allocation**

Summary of current Bordier UK Investment Committee positioning



As at 31/12/19 \*Positioning prior to last Investment Committee meeting

### Model asset allocation



Holding	%	Holding	%
M&G North American Dividend	7	Man GLG Japan CoreAlpha	6
Franklin UK Equity Income	6	Montanaro UK Income	5
JPM US Equity Income (GBP Hedged)	6	ES River & Mercantile UK Equity Income	4
Legg Mason Clearbridge US Agg. Growth	6	JOHCM Continental European	4
LF Miton US Opportunities	6	Threadneedle UK Equity Income	4

As at 31/12/19

# Discrete annual returns

	2016*	2017	2018	2019
Bordier UK RT6	14.5%	8.8%	-6.9%	14.7%
ARC Steady Growth	14.0%	9.4%	-5.6%	14.4%

Data to 31/12/19 (\*2016 performance from 01/03/16) - Figures net of 0.30% + VAT

Risk warning: The value of an investment and any income from it may fall as well as rise, may be affected by exchange rate fluctuations and you may not get back the amount you originally invested. The information in this factsheet does not constitute an offer of, or an invitation to buy or sell any security. Levels and bases of tax can change. The securities detailed in this factsheet may not be suitable for all investors. The model portfolio is applied to client accounts by the platform provider but it may take some time for the client accounts to mirror the model. Bordier & Cie (UK) PLC recommends that you seek the advice of your financial adviser.

Issued by Bordier & Cie (UK) PLC, 23 King Street, St James's, London SW1Y 6QY. Authorised and regulated by the Financial Conduct Authority. Incorporated in England No. 1583393, registered office as above.

EXT/FACTSHEET/2020120/1.1/AIH



